Neuberger Berman CLO XXII Rating Report

Tranche Name	EJR Final Rating Non-NRSRO Rating
XR	AAA (sf)
A1R	AAA (sf)
A2R	AAA (sf)
BR	AAA (sf)
CR	A+ (sf)
DR	BB+ (sf)
ER	BB- (sf)



Ratings Group Contact ratings@egan-jones.com (844) 495 5244

Prepared on 02/15/22

Copyright Egan-Jones Ratings (EJR). No secondary distribution. The above EJR ratings are Non-NRSRO.

Rating Summary

Tranche Name	EJR Implied Rating	EJR Final Rating NonNRSRO Rating	Other NRSROs EJR Equivalent Rating	Current Interest OC (%)	Current Principal OC (%)	Subordin	rent ation ¹ (%) ets at Par	Interest Rate
XR	AAA	AAA	AAA	132.3	332.4	N/A	N/A	L_3MO + 0.90
A1R	AAA	AAA	AAA	132.3	332.4	36.9	37.9	L_3MO + 1.13
A2R	AAA	AAA	AAA	132.3	332.4	34.4	35.4	L_3MO + 1.40
BR	AAA	AAA	N/A	132.3	332.4	23.6	24.7	L_3MO + 1.65
CR	A+	A+	N/A	120.2	284.3	15.9	17.2	L_3MO + 2.20
DR	BB+	BB+	N/A	112.0	245.5	9.8	11.1	L_3MO + 3.10
ER	BB-	BB-	N/A	107.2	209.5	5.7	7.1	L_3MO + 6.06

Note: The data used in the analysis of this report was updated on

1. Current Subordination = (Collateral Value- (Pari-Passu Balance + Senior Balance)) / Collateral Value

MV = Market prices reported by the trustee on the latest report (when available)

Par = Par Value

Transaction Summary

We are providing the rating of Neuberger Berman CLO XXII as a Non-NRSRO rating. The transaction closed on September 29, 2016. It had a reinvestment period, which ended on October 17, 2023. It has a maturity date of October 17, 2030. The Dealer and Trustee are BofA Merrill Lynch and U.S. Bank, respectively.

Quantitative Analysis

Key Credit Metrics

Metrics	Number
SENIOR TRANCHE SUBORDINATION (%)	34.4
DIVERSITY SCORE	69
EJR WEIGHTED AVERAGE RATING SCORE	3805.7
WEIGHTED AVERAGE LIFE (Years)	4.8
CCC+ OR LESS (%)	3.4

As of February 15, 2022, the total balance of the underlying assets was approximately \$407.1M. The diversity score of the portfolio was 69. EJR's weighted average rating score and weighted average life (years) of the collateral were 3805 and 4.8, respectively. Approximately 3.4% of the portfolio's assets were rated CCC+ or less by other NRSROs. Senior tranche subordination was 34.38%.

Portfolio Characteristics

Industry Concentration

Top 5 asset industries	Current Balance (M)	Percentage (%)	Gross Coupon (%)	Gross Margin	Market Price (\$)
High Tech Industries	56.8	14.0	4.9	4.4	99.4
Healthcare & Pharmaceuticals	51.2	12.7	3.9	3.5	99.2
Banking, Finance, Insurance & Real Estate	31.3	7.7	3.7	3.4	99.6
Media: Broadcasting & Subscription	30.2	7.5	3.1	2.7	99.0
Hotel, Gaming & Leisure	24.4	6.0	3.3	2.8	99.5

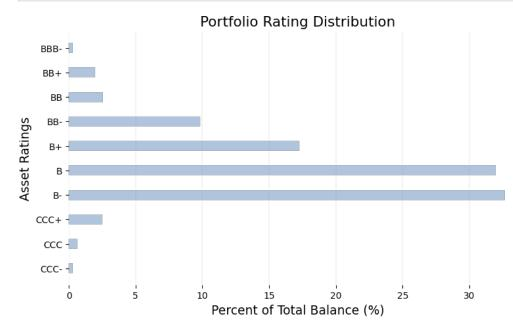
Top 10 Industry Contribution

High Tech Industries	The lop
Healthcare & Pharmaceuticals	47.9%
Banking, Finance, Insurance & Real Estate	with a
Media: Broadcasting & Subscription	\$193.9N
Hotel, Gaming & Leisure	High Te & Ph
Services: Business	Finance
Capital Equipment	Media:
Telecommunications	Subscrip
Energy: Oil & Gas	Leisure,
Other	constitu
	portfolio

The top 5 industries constituted 47.9% of the underlying portfolio with a total current balance of \$193.9M. The top 5 industries are High Tech Industries. Healthcare & Pharmaceuticals. Banking, Finance, Insurance & Real Estate. Media: Broadcasting & Subscription. Hotel, Gaming & Leisure, The top 10 industries constituted 72.3% of underlying portfolio with a total current balance of \$292.5M.

Rating of Underlying Assets

Bottom 5 asset ratings	Current Balance (M)	Percentage (%)	Gross Coupon (%)	Gross Margin	Market Price (\$)
В	129.4	32.0	4.1	3.6	99.0
B-	132.2	32.7	4.6	4.0	98.6
CCC+	10.2	2.5	4.7	3.8	97.4
CCC	2.6	0.6	4.6	4.2	87.4
CCC-	1.1	0.3	7.7	5.2	98.4



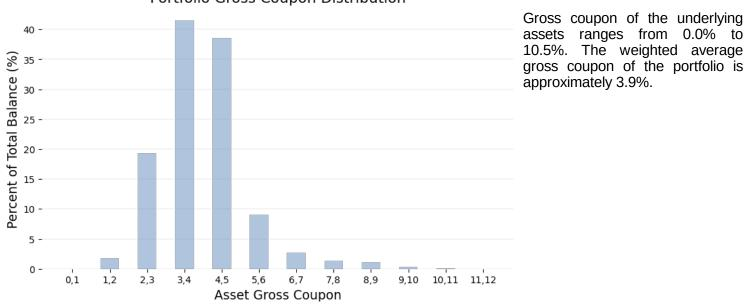
The current ratings of the underlying assets range from BBB- to CCC-. An amount equal to 3.4% of the underlying assets have ratings equal to or below CCC+, with a total balance of \$13.9M. (Note: The current current ratings are other NRSROs ratings as of February 01, 2022.)

Gross Coupon of Underlying Assets

gan~lones

Analytics

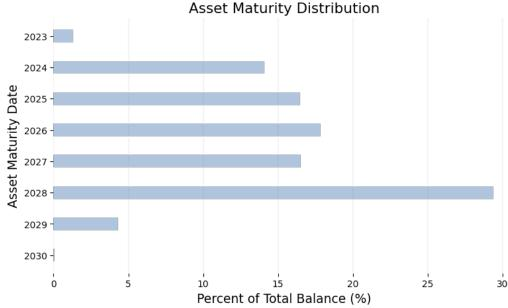
Top 5 Gross Coupon Range	Current Balance (M)	Percentage (%)	Gross Coupon (%)	Gross Margin	Market Price (\$)
≥3% but <4%	167.8	41.5	3.6	3.1	99.2
≥4% but <5%	155.8	38.5	4.4	3.7	98.7
≥2% but <3%	78.1	19.3	2.7	2.5	98.9
≥5% but <6%	36.3	9.0	5.2	4.5	97.5
≥6% but <7%	10.8	2.7	6.5	5.8	100.1



Portfolio Gross Coupon Distribution

Maturity of Underlying Assets by Current Balance

Top 5 Asset Maturity Range	Current Balance (M)	Percentage (%)	Gross Coupon (%)	Gross Margin	Market Price (\$)
2028	118.8	29.4	4.2	3.6	99.7
2026	72.2	17.8	4.1	3.8	98.2
2027	66.8	16.5	4.2	3.6	99.6
2025	66.7	16.5	3.6	3.2	98.2
2024	57.0	14.1	4.1	3.3	98.1



The underlying assets maturity dates from March 09, 2023 to February 08, 2030. 17.4%

of the underlying assets will mature within 3 years, while another 47.8% of the underlying assets have maturities beyond 5 years.

have



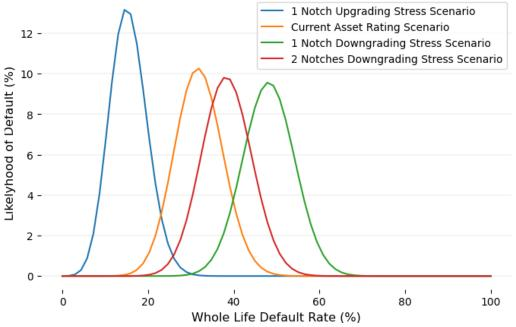
Senority of Underlying Assets

	Current Balance (M)	Percentage (%)	Gross Coupon (%)	Gross Margin	Market Price (\$)
Second Lien	12.7	3.1	7.5	7.0	99.5
Senior Secured	391.8	96.9	3.9	3.4	98.8

There are 1063 non-default assets (with seniority information available) in the underlying collateral pool, 96.9% are senior secured loans, and 3.1% with lower seniority.

Sensitivity Analysis

Portfolio Whole Life Default Rate Distribution



In EJR's view, ratings on loans may be upgraded or downgraded with little notice. In EJR's optimistic case, we assumed an notch upgrade one to the underlying assets. In EJR's stress casees, we assumed one or two notch cut to the underlying assets reflect possible market to pressure. According to EJR's Default Probability Table, the optimistic case, base case, one notch cut and two notches cut casees weighted average whole life default rate of probability are 15.5%, 31.9%, 48.2% and 38.4%, respectively.

Estimated Loss Information

Estimated loss is one of the key considerations in EJR's structured finance ratings. In times of stress when economic conditions are deteriorating, default rates and loss severity are more likely to increase relative to a portfolio's initial or base case default and loss severity levels. EJR believes a tranche with higher rating should be able to withstand greater stress and sustain lower losses than a tranche with a lower rating. For example, a tranche with AAA rating should be able to survive the great depression scenario (the highest default and loss severity levels experienced if they were to occur in the future). A 'AA' rated tranche would be more susceptible to an adverse economic impact than the 'AAA' rated tranche, but nonetheless should be able to withstand such effects better than a tranche with a lower rating. EJR creates different stress levels based on different target tranche ratings (from AAA to B+). The detailed estimated loss (%) information of each tranche under each stress level is detailed in the below table:

Stress Level	XR	A1R	A2R	BR	CR	DR	ER
AAA (sf) Stress	0	0	0	0	46.1	93.7	95.4
AA+ (sf) Stress	0	0	0	0	23.9	87.9	94.8
AA (sf) Stress	0	0	0	0	21.1	86.7	94.7
AA- (sf) Stress	0	0	0	0	18.3	85.3	94.6
A+ (sf) Stress	0	0	0	0	0	68.9	94.0
A (sf) Stress	0	0	0	0	0	66.3	93.8
A- (sf) Stress	0	0	0	0	0	63.6	93.5
BBB+ (sf) Stress	0	0	0	0	0	36.7	90.6
BBB (sf) Stress	0	0	0	0	0	33.5	89.8
BBB- (sf) Stress	0	0	0	0	0	30.3	88.9
BB+ (sf) Stress	0	0	0	0	0	0	63.1
BB (sf) Stress	0	0	0	0	0	0	36.3
BB- (sf) Stress	0	0	0	0	0	0	5.6
B+ (sf) Stress	0	0	0	0	0	0	0
B (sf) Stress	0	0	0	0	0	0	0
B- (sf) Stress	0	0	0	0	0	0	0
CCC+ (sf) Stress	0	0	0	0	0	0	0
CCC (sf) Stress	0	0	0	0	0	0	0
CCC- (sf) Stress	0	0	0	0	0	0	0
CC (sf) Stress	0	0	0	0	0	0	0
C (sf) Stress	0	0	0	0	0	0	0
D (sf) Stress	0	0	0	0	0	0	0

Tranche Summary

Tranche XR

	Title			Valu	le		Title	9		Value
	ORIGINAL BALA			3.0)	I	C TEST TF			120.0
	URRENT BALA			1.1	L		CURREN			332.4
	NCHE SPECIFI					C	DC TEST TI			124.2
	EJR MODEL IMP			AAA			CURREN			132.3
	RED BALANCE						ED RATIO			N/A
UNCOVER	RED BALANCE ((assets at Pa	ar) (\$ Million) N/A	ι τ	INCOVER	ED RATIO	(assets at	: Par) (%)	N/A
				Cashflow	Compo	sition				
	Interest (Stressed	Scenario)								
550	Principal Payment		nario)							
	Interest (Current S									
	Principal Payment		ario)							
Les 250 -	rincipal raymene	(current been	uno,							
ino										
É 200 -										
- 000 - CashFlow (in Thousand) - 120										
<u>ð</u> 150 -										
shF										
- 100 -										
FO										
50 -										
0 -										
Ū	222.02 2022.03	2022-04	2022-05	2022-0	6	22.01	022-08	2022-09	2022-20	2022-11
20	2022	2022	2022	2022	20	2 2	022	2022	2022	2022
					nent Time					
Principal Pa	ayment (Stressed Sce	nario)						Balance Ren	nained (Stres	sed Scenario)
	ayment (Curren <u>t Scen</u>		Principal P	ayment an	d Remain	Balance	—		nained (Curre	
୍ 350 - କ୍ରି										- 1.0
- 00E Sa										io
noų					_					- 0.8 🛒
⊢ 250 - .⊆										li.
(in Thousand) 700 - 220 - 700 - 700 -										- 0.6 (in Million)
yme						\backslash				ema
e 150 -										- 0.4 🖉
- 150 - Lincipal Page - Lincipal										- 0.4 Balance Keu - 0.2 B
Jrinc										- 0.2 🛱
<u></u> 50 -										
0 -										r 0.0
-	2022.02 2022.03	2022-04	2022-05	2022-06	2022-07	2022-08	2022-09	2022-20	2022-13	k
	2022 2022	2022	2022	2022	2022	2022	2022	2022	2022	
				Payment	Time					

The charts reflects the remaining balance and cashflow forcasting under a) current default and recovery scenario and b) AAA (sf) stress level default and recovery scenario, assuming 50% loss will happen evenly in the first 2 years. The current principal balance of the tranche is \$1.1M. Under current default and recovery scenario, the payment window for this tranche ranges from Apr 18, 2022 to Oct 17, 2022. By the end of the payment period (Oct 17, 2022), the principal balance should be paid in full. Total interest payments of the tranche will approximately \$0.0M. Under AAA (sf) default and recovery scenario, the payment window for this tranche ranges from Apr 18, 2022 to Oct 17, 2022), the principal balance should be paid in full. Total interest payments of the tranche ranges from Apr 18, 2022 to Oct 17, 2022. By the end of the payment period (Oct 17, 2022), the principal balance should be paid in full. Total interest payments of the tranche ranges from Apr 18, 2022 to Oct 17, 2022. By the end of the payment period (Oct 17, 2022), the principal balance should be paid in full. Total interest payments of the tranche ranges from Apr 18, 2022 to Oct 17, 2022. By the end of the payment period (Oct 17, 2022), the principal balance should be paid in full. Total interest payments of the tranche will approximately \$0.0M.



Tranche A1R

2023

2024

2025

Hanche AIR						
Ti	itle		Value		Title	Value
ORIGINAL BAL			246.0	IC T	EST TRIGGER	120.0
CURRENT BAI			246.0		URRENT IC	332.4
TRANCHE SPECI					TEST TRIGGER	124.2
EJR MODEL IN			AAA (sf)		URRENT OC	132.3
UNCOVERED BALANC			0.0		RATIO (assets at MV) (%)	0.0
UNCOVERED BALANC	E (assets at P	ar) (\$ Million)	N/A	UNCOVERED	RATIO (assets at Par) (%)	0.0
			Cashflow Co	mposition		
25000 -					Interest (Stressed Scenario)
					Principal Payment (Stresse	· · · · · ·
					Interest (Current Scenario)	
ලි 20000 -					Principal Payment (Current	Scenario)
CashFi Wolf More Marken More Marken More Marken More Marken More Marken More Marken More More More More More More More More						
린 15000 -						
E 13000 -						
v (i						
Ê 10000 -						
ldse						
5000 -						
n in 🗐 🗐						
0 -			▋▋▋┆▋▋▋	▋▋₿₿₽₽₽₽₽		
2023	2024	2025	2026	2027 202	⁸ 2 ⁰²⁹ 2 ⁰³⁰	1
-10	10	.70	Payment		10 10	
			Fayment	Time		
Principal Payment (Stressed S		Princinal Pa	yment and Rei	main Balance	Balance Remained (Stres	
Principal Payment (Current So 25000 -	cenario)	Thiciparra	ymene and nei	nam Balance	— Balance Remained (Curre	ent Scenario)
25000 -						
(pu						- 200 🖻
rs 20000 -		_				illi
Lho				•		Σ
·= 15000 -						150 😇
ent						ine
(pu 20000 - 15000 - 10000 - 5000 -						- 200 (in Million) - 150 (in Million) - 100 Balance Remained
ê 10000 -						100 8
ipa						ance
E 5000 -						- 50 Ba
Ā						_
						0
0 -						0

The charts reflects the remaining balance and cashflow forcasting under a) current default and recovery scenario and b) AAA (sf) stress level default and recovery scenario, assuming 50% loss will happen evenly in the first 2 years. The current principal balance of the tranche is \$246.0M. Under current default and recovery scenario, the payment window for this tranche ranges from Apr 18, 2022 to Jan 18, 2028. By the end of the payment period (Jan 18, 2028), the principal balance should be paid in full. Total interest payments of the tranche will approximately \$0.0M. Under AAA (sf) default and recovery scenario, the payment window for this tranche ranges from Apr 18, 2022 to Apr 17, 2030. By the end of the payment period (Apr 17, 2030), the principal balance should be paid in full. Total interest payments of the tranche will approximately \$0.0M.

Payment Time

2021

2026

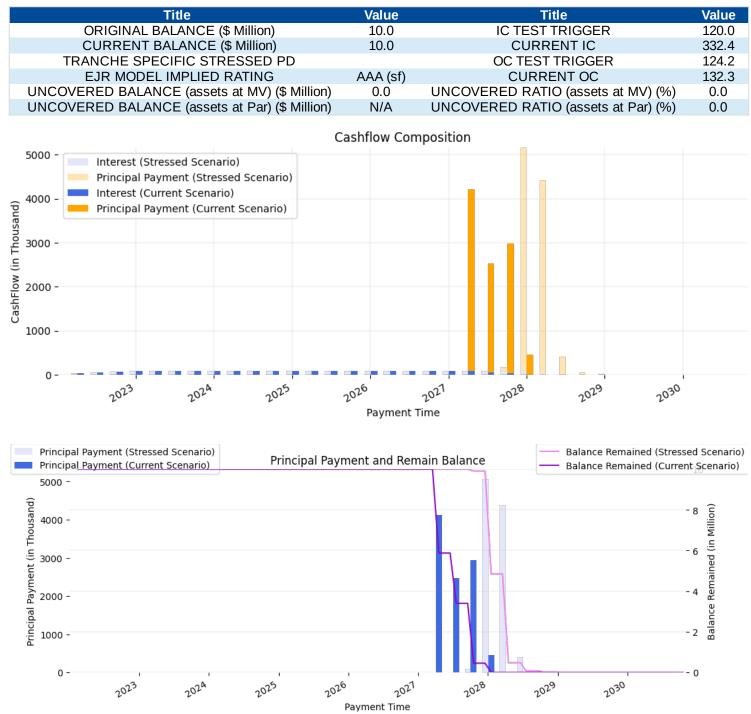
2028

2029

2030

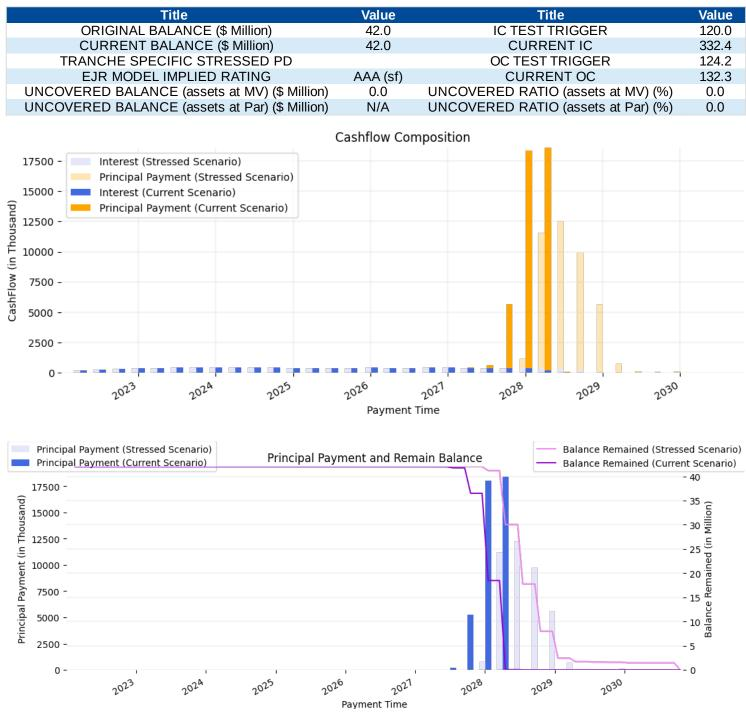


Tranche A2R



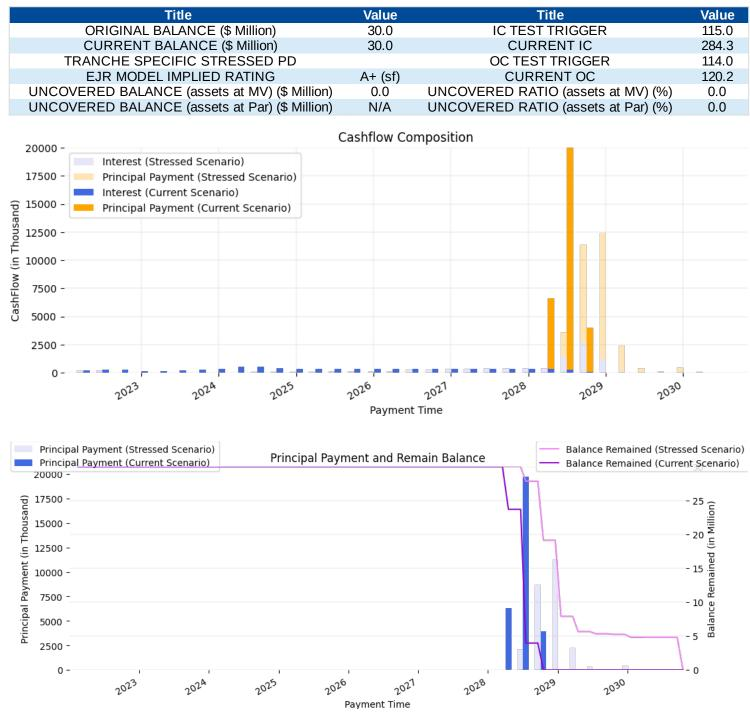
The charts reflects the remaining balance and cashflow forcasting under a) current default and recovery scenario and b) AAA (sf) stress level default and recovery scenario, assuming 50% loss will happen evenly in the first 2 years. The current principal balance of the tranche is \$10.0M. Under current default and recovery scenario, the payment window for this tranche ranges from Apr 18, 2022 to Jan 17, 2029. By the end of the payment period (Jan 17, 2029), the principal balance should be paid in full. Total interest payments of the tranche will approximately \$0.0M. Under AAA (sf) default and recovery scenario, the payment window for this tranche ranges from Apr 18, 2022 to Apr 17, 2030. By the end of the payment period (Apr 17, 2030), the principal balance should be paid in full. Total interest payments of the tranche ranges from Apr 18, 2022 to Apr 17, 2030. By the end of the payment period (Apr 17, 2030), the principal balance should be paid in full. Total interest payments of the tranche will approximately \$0.0M.

Tranche BR



The charts reflects the remaining balance and cashflow forcasting under a) current default and recovery scenario and b) AAA (sf) stress level default and recovery scenario, assuming 50% loss will happen evenly in the first 2 years. The current principal balance of the tranche is \$42.0M. Under current default and recovery scenario, the payment window for this tranche ranges from Apr 18, 2022 to Apr 17, 2030. By the end of the payment period (Apr 17, 2030), the principal balance should be paid in full. Total interest payments of the tranche will approximately \$0.0M. Under AAA (sf) default and recovery scenario, the payment window for this tranche ranges from Apr 18, 2022 to Apr 17, 2030), the principal balance should be paid in full. Total interest payments of the tranche ranges from Apr 18, 2022 to Apr 17, 2030. By the end of the payment period (Apr 17, 2030), the principal balance should be paid in full. Total interest payments of the tranche ranges from Apr 18, 2022 to Apr 17, 2030. By the end of the payment period (Apr 17, 2030), the principal balance should be paid in full. Total interest payments of the tranche ranges from Apr 18, 2022 to Apr 17, 2030. By the end of the payment period (Apr 17, 2030), the principal balance should be paid in full. Total interest payments of the tranche will approximately \$0.0M.

Tranche CR



The charts reflects the remaining balance and cashflow forcasting under a) current default and recovery scenario and b) A+ (sf) stress level default and recovery scenario, assuming 50% loss will happen evenly in the first 2 years. The current principal balance of the tranche is \$30.0M. Under current default and recovery scenario, the payment window for this tranche ranges from Apr 18, 2022 to Apr 17, 2030. By the end of the payment period (Apr 17, 2030), the principal balance should be paid in full. Total interest payments of the tranche will approximately \$0.0M. Under A+ (sf) default and recovery scenario, the payment window for this tranche ranges from Apr 18, 2022 to Apr 17, 2030), by the end of the payment period (Apr 17, 2030), the principal balance should be paid in full. Total interest payments of the tranche ranges from Apr 18, 2022 to Apr 17, 2030. By the end of the payment period (Apr 17, 2030), the principal balance should be paid in full. Total interest payments of the tranche ranges from Apr 18, 2022 to Apr 17, 2030. By the end of the payment period (Apr 17, 2030), the principal balance should be paid in full. Total interest payments of the tranche will approximately \$0.0M.

Tranche DR

Title		Value	Title	Value	
ORIGINAL BALANCE (\$ Million)		24.0	IC TEST TRIGGER	110.0	
CURRENT BALANCE		24.0	CURRENT IC	245.5	
TRANCHE SPECIFIC ST		2.110	OC TEST TRIGGER		
	EJR MODEL IMPLIED RATING BB+ (sf) CURRENT OC			107.6 112.0	
UNCOVERED BALANCE (assets at MV) (\$ Million)		0.0	UNCOVERED RATIO (assets at MV) (%)	0.0	
UNCOVERED BALANCE (assets at Par) (\$ Million)		N/A	UNCOVERED RATIO (assets at Par) (%)		
		11// 1		0.0	
	C	ashflow Cor	nposition		
14000 - Interest (Stressed Scen	ario)				
Principal Payment (Stressed Scenario)					
12000 - Interest (Current Scena	rio)				
Principal Payment (Curr	rent Scenario)				
10000 -					
8000 -					
6000 -					
4000 -					
2000 -					
0		_₽_ф₽_₽₽_₽	·····		
2023 2024	2025	2026	2027 2028 2029 203	2	
	-				
		Payment	Time		
		Payment	Time		
Principal Payment (Stressed Scenario)	Principal Payn		Balance Remained (Stre		
Principal Payment (Stressed Scenario) Principal Payment (Current Scenario)	Principal Payn		Balance Remained (Stre		
	Principal Payn		Balance Remained (Stre		
Principal Payment (Current Scenario) 14000 -	Principal Payn		Balance Remained (Stre	ent Scenario	
Principal Payment (Current Scenario) 14000 -	Principal Payn		Balance Remained (Stre	ent Scenario	
Principal Payment (Current Scenario) 14000 -	Principal Payn		Balance Remained (Stre	ent Scenario	
Principal Payment (Current Scenario) 14000 -	Principal Payn		Balance Remained (Stre	ent Scenario	
Principal Payment (Current Scenario) 14000 -	Principal Payn		Balance Remained (Stre	ent Scenario	
Principal Payment (Current Scenario) 14000 -	Principal Payn		Balance Remained (Stre	ent Scenario	
Principal Payment (Current Scenario) 14000 -	Principal Payn		Balance Remained (Stre	- 20 (in operation) - 20 (in operation) - 15 (in operation) - 15 (in operation) - 10 merecently - 10 merecentl	
Principal Payment (Current Scenario) 14000 -	Principal Payn		Balance Remained (Stre	- 20 (in contraction) - 20 (in contraction) - 15 (in contraction) - 15 (in contraction) - 10 (in contraction)	
Principal Payment (Current Scenario) 14000 -	Principal Payn		Balance Remained (Stre	- 20 (in contraction) - 20 (in contraction) - 15 (in contraction) - 15 (in contraction) - 10 (in contraction)	
Principal Payment (Current Scenario) 14000 - 12000 - 10000 - 8000 - 6000 - 4000 -	Principal Payn		Balance Remained (Stre	ent Scenario	
Principal Payment (Current Scenario) 14000 -	Principal Payn		Balance Remained (Stre	- 20 (in contraction) - 20 (in contraction) - 15 (in contraction) - 15 (in contraction) - 10 (in contraction)	
Principal Payment (Current Scenario) 14000 - 12000 - 10000 - 8000 - 4000 - 2000 - 0 -		nent and Ren	aain Balance Remained (Stre Balance Remained (Cur	- 20 (construction - 20 (construction) - 15 (construction) - 15 (construction) - 10 (construction) - 10 (construction)	
Principal Payment (Current Scenario) 14000 - 12000 - 10000 - 8000 - 6000 - 4000 - 2000 -	Principal Payn	nent and Ren	aain Balance Remained (Stre Balance Remained (Cur	- 10 eme - 15 eme - 15 eme - 10 eme - 10 eme - 10 eme - 10 eme - 5 eme	

The charts reflects the remaining balance and cashflow forcasting under a) current default and recovery scenario and b) BB+ (sf) stress level default and recovery scenario, assuming 50% loss will happen evenly in the first 2 years. The current principal balance of the tranche is \$24.0M. Under current default and recovery scenario, the payment window for this tranche ranges from Apr 18, 2022 to Apr 17, 2030. By the end of the payment period (Apr 17, 2030), the principal balance should be paid in full. Total interest payments of the tranche will approximately \$0.0M. Under BB+ (sf) default and recovery scenario, the payment window for this tranche ranges from Apr 18, 2022 to Apr 17, 2030), the principal balance should be paid in full. Total interest payments of the tranche ranges from Apr 18, 2022 to Apr 17, 2030. By the end of the payment period (Apr 17, 2030), the principal balance should be paid in full. Total interest payments of the tranche ranges from Apr 18, 2022 to Apr 17, 2030. By the end of the payment period (Apr 17, 2030), the principal balance should be paid in full. Total interest payments of the tranche ranges from Apr 18, 2022 to Apr 17, 2030. By the end of the payment period (Apr 17, 2030), the principal balance should be paid in full. Total interest payments of the tranche will approximately \$0.0M.

Tranche ER

Title		Value		īitle	Value				
ORIGINAL BALANCE (\$ Million)		16.0		IC TEST TRIGGER					
CURRENT BALANCE	16.0		CURRENT IC						
TRANCHE SPECIFIC STR		OC TES	104.2						
EJR MODEL IMPLIED RATING BB- (sf)			CURRENT OC		107.2				
UNCOVERED BALANCE (assets at MV) (\$ Million)		0.Ò	UNCOVERED RATIO (assets at MV) (%)		0.0				
UNCOVERED BALANCE (asset	s at Par) (\$ Million)	N/A	UNCOVERED RAT	0.0					
Cashflow Composition									
12000 - Interest (Stressed Scen	ario)								
Principal Payment (Stressed Scenario)									
10000 - Interest (Current Scena									
	chie beenlanto,								
8000 - 4									
Principal Payment (Curr 8000 - 									
1 License									
- 4000 -									
2000 -									
0				╸╸╺╷╿║╚╘╸╿					
2023 2024	2025	2026	2021 2028	2029 2030					
		Payment [•]	Time						
Principal Payment (Stressed Scenario) Principal Payment (Current Scenario) Principal Payment (Current Scenario)		ant and Romain Balanco		Balance Remained (Stress Balance Remained (Curren					
8000 -			L		10				
				-	14				
7000 -				5	ion)				
5000 -					· 12				
£				- <u>-</u>	· 10 년				
j <u>=</u> 5000 -					led				
e 4000 -					. 8 jain				
					- 6 Ben				
<u>a</u> 3000 -					ce				
- 0007 -					Balance Remained (in Million) 8 (in Million)				
					· 2				
1000 -					2				
0 -					• 0				
2023 2024	2025 2026	2027	2028 20	29 2030					
Payment Time									

The charts reflects the remaining balance and cashflow forcasting under a) current default and recovery scenario and b) BB- (sf) stress level default and recovery scenario, assuming 50% loss will happen evenly in the first 2 years. The current principal balance of the tranche is \$16.0M. Under current default and recovery scenario, the payment window for this tranche ranges from Apr 18, 2022 to Apr 17, 2030. By the end of the payment period (Apr 17, 2030), the principal balance should be paid in full. Total interest payments of the tranche will approximately \$0.0M. Under BB- (sf) default and recovery scenario, the payment window for this tranche ranges from Apr 18, 2022 to Apr 17, 2030), the principal balance should be paid in full. Total interest payments of the tranche ranges from Apr 18, 2022 to Apr 17, 2030. By the end of the payment period (Apr 17, 2030), the principal balance should be paid in full. Total interest payments of the tranche ranges from Apr 18, 2022 to Apr 17, 2030. By the end of the payment period (Apr 17, 2030), the principal balance should be paid in full. Total interest payments of the tranche ranges from Apr 18, 2022 to Apr 17, 2030. By the end of the payment period (Apr 17, 2030), the principal balance should be paid in full. Total interest payments of the tranche will approximately \$0.0M.

EJR's Key Rating Features & Differences Compare With Other NRSROs

Below is a summary of EJR's approach (see our Methodology for a more complete description):

1. Our rating is derived from estimated losses.

2. The probabilities of default utilized are generally more conservative than industry standards.

3. Generally, our ratings are more heavily model driven and take into account fewer subjective / qualitative assumptions.

4. Generally, EJR updates the cashflow and ratings monthly based on the availability of the trustee reports.

5. EJR's analysis is conducted using information and cash flow engines supplied by a recognized industry service provider.

Difference Between Implied Rating and Assigned Rating

There is no difference between model implied rating and final assigned rating.



SEC Rule 17g-7(a) Disclosure

Below are the disclosures as required by Paragraph (a) of Rule 17g-7.

1. The symbol in the rating scale used to denote the credit rating categories and notches within categories and the identity of the obligor, security, or money market instrument as required by Paragraph (a)(1)(ii)(A) of Rule 17g-7:

There are three notches in each of EJR's rating category (e.g., A-(sf), A(sf) and A+(sf) for category A(sf)) except for AAA(sf), CC(sf), C(sf) and D(sf).

2. The version of the procedure or methodology used to determine the credit rating as required by Paragraph (a)(1)(ii) (B) of Rule 17g-7:

We are using the EJR CLO Methodology (Non-NRSRO) version 1 published by Apr 22, 2020, the General Methodology for Rating Asset Backed and Structured Finance Obligations version 2 published by Apr 26, 2021.

3. The main assumptions and principles used in constructing the procedures and methodologies used to determine the credit rating as required by Paragraph (a)(1)(ii)(C) of Rule 17g-7:

The credit rating assigned reflects EJR's judgement regarding the future credit quality of the issue. The major assumptions used to construct the methodologies include: 1) Past data reflects the performance and credit worthiness of the pooled assets and is useful for analysis. 2) Financial and credit information that EJR gets from the issuer or the third party is reliable and accurate. 3) The economy and regulation policies will remain stable in the foreseeable future. Specific quantitative assumptions used in this credit analysis applied to the collateral assets, which include Default Rate and Recovery Rate. According to the methodology, EJR converts the collateral assets into numbers of identical independent assets with the same default rate and recovery rate. The number of these converted assets is the Diversity Score.

4. The potential limitations of the credit rating as required by Paragraph (a)(1)(ii)(D) of Rule 17g-7:

EJR's rating pertains solely to EJR's view of current and prospective credit quality. EJR's rating does not address pricing, liquidity or other risks associated with holding investments in the issuer. EJR ratings 1) Are not intended to address the value, price, price stability, liquidity, suitability, or merit of an investment. 2) Do not address investment merit, whether a particular rated security is suitable for a particular investor or suitable for an investor's risk tolerance. 3) Do not address whether the expected return of a particular investment is adequate for the inherent risk. 4) Do not address whether the market value of the security will remain stable over time. 5) Are not exact measures of the probability of default but are instead expressions of the relative credit risk of issuers and debt instruments. 6) Are not recommendations to buy, sell or hold any security.

5. Information on the uncertainty of the credit rating as required by Paragraph (a)(1)(ii)(E) of Rule 17g-7:

EJR's rating is dependent on numerous factors including the reliability, accuracy, and quality of the data used in determining the credit rating. The data is sourced from issuers' publicly disclosed reports, or from third-party data vendors. For solicited rating reports, EJR may also use the information provided by the client. In some cases, the information is limited because of issues such as the lack of reported data. Such shortcomings are not always readily apparent. EJR aims to identify such shortcomings and make adjustments using its best judgement.

6. Whether and to what extent third-party due diligence services have been used in taking the rating action as required by Paragraph (a)(1)(ii)(F) of Rule 17g-7:

EJR does not utilize third-party due diligence services.

7. How servicer or remittance reports were used, and with what frequency, to conduct surveillance of the credit rating as required by Paragraph (a)(1)(ii)(G) of Rule 17g-7:

EJR did not conduct surveillance of this rating.

8. Adescription of the data that were relied upon for the purpose of determining the credit rating as required by Paragraph (a)(1)(ii)(H) of Rule 17g-7:

EJR uses a third-party data vendor obtain essential data for ratings on this ABS product.

9. Astatement containing an overall assessment of the quality of information available and considered in the credit rating as required by Paragraph (a)(1)(ii)(I) of Rule 17g-7:

The information used in this analysis is generally of high quality.

10. Information relating to conflicts of interest as required by Paragraph (a)(1)(ii)(J) of Rule 17g-7:

This rating is unsolicited.

11. An explanation or measure of the potential volatility of the credit rating as required by Paragraph (a)(1)(ii)(K) of Rule 17g-7:

EJR's rating aims to assess the possible loss of investing in the obligations. Factors which affect such projection, and in turn EJR's rating, include changes in the credit worthiness of the collateral assets, changes in the correlation between them, and overall economic changes.

12. Information on the content of the credit rating as required by Paragraph (a)(1)(ii)(L) of Rule 17g-7:

1) Historical performance can be found on https://portal.egan-jones.com/client/fast/clo.aspx 2) As discussed in EJR's CLO Methodology, EJR attempts to calculate the weighted average default probability of the portfolio by using EJR's Weighted Average Rating Score (WARS) approach. EJR's ratings of CLO tranches are based on the estimated losses (EL) generated by applying default scenarios based on likelihood of occurrence. However, EJR's credit ratings are not based on absolute measures of probability of default and expected loss. EJR's credit ratings are opinions about the relative creditworthiness of an entity or an instrument.

13. Information on the sensitivity of the credit rating to assumptions as required by Paragraph (a) (1)(ii)(M) of Rule 17g-7:

See the section in this report entitled "Stress Analysis".

14. If the credit rating is assigned to an asset-backed security, a description of: (i) the representations, warranties, and enforcement mechanisms available to investors; and (ii) how they differ from the representations, warranties, and enforcement mechanisms in issuances of similar securities, as required by Paragraph (a)(1)(ii)(N) of Rule 17g-7: :

Such information in this analysis is non-public. Hence EJR has determined that this disclosure doesn't apply to this report.

Disclaimer

THIS RATING IS ISSUED IN RESPECT OF AN "ASSET-BACKED SECURITY". EGAN-JONES RATINGS COMPANY IS NOT REGISTERED AS A NATIONALLY RECOGNIZED STATISTICAL RATING ORGANIZATION IN RESPECT OF "ASSET-BACKED SECURITIES" AND THE RATING IS NOT BEING ISSUED OR MAINTAINED BY EGAN-JONES IN ITS CAPACITY AS AN NRSRO. EGAN-JONES MAKES NO REPRESENTATION OR WARRANTY THAT ANY SUCH NON-NRSRO RATING MEETS ANY CONDITIONS OR REQUIREMENTS FOR USE OF A RATING.





ATTESTATION FORM

In compliance with the US Securities and Exchange Commission (SEC) Rule 17g-7(a), the Egan-Jones analyst who published the report is responsible for the rating action and to the best knowledge of the person:

1) No part of the credit rating was influenced by any other business activities,

2) The credit rating was based solely upon the merits of the obligor, security, or money market instrument being rated, and

3) The credit rating was an independent evaluation of the credit risk of the obligor, security, or money market instrument.

Analyst Signature:

Date Prepared

02/15/22

Reviewer Signature:

Date Prepared 02/15/22