

### **OZLM XXIII Rating Report**

Tranche Name	EJR Final Rating Non-NRSRO Rating
Х	AAA (sf)
AR	AAA (sf)
B1R	AAA (sf)
B2R	AAA (sf)
CR	AAA (sf)
DR	BBB+ (sf)
ER	BB (sf)



Ratings Group Contact ratings@egan-jones.com (844) 495 5244

Prepared on 02/26/23

Copyright Egan-Jones Ratings (EJR). No secondary distribution. The above EJR ratings are Non-NRSRO.

#### **Rating Summary**

Tranche Name	EJR Implied Rating	EJR Final Rating NonNRSRO Rating	Other NRSROs EJR Equivalent Rating	Current Interest OC (%)	Current Principal OC (%)	Subordin	rent ation <sup>1</sup> (%) ets at Par	Interest Rate
Х	AAA (sf)	AAA (sf)	AAA	130.6	164.9			L_3MO + 0.90
AR	AAA (sf)	AAA (sf)	AAA	130.6	164.9	32.8	36.1	L_3MO + 1.23
B1R	AAA (sf)	AAA (sf)	AA	130.6	164.9	20.2	24.1	L_3MO + 1.85
B2R	AAA (sf)	AAA (sf)	AA	130.6	164.9	20.2	24.1	N/A
CR	AAA (sf)	AAA (sf)	А	122.9	153.1	15.2	19.4	L_3MO + 2.50
DR	BBB+ (sf)	BBB+ (sf)	BBB-	114.4	138.5	8.9	13.4	L_3MO + 3.75
ER	BB (sf)	BB (sf)	BB-	107.9		3.4	8.1	L_3MO + 7.28

Note: The data used in the analysis of this report was updated on

1. Current Subordination = (Collateral Value- (Pari-Passu Balance + Senior Balance)) / Collateral Value

MV = Market prices reported by the trustee on the latest report (when available)

Par = Par Value

#### **Transaction Summary**

We are providing the rating of OZLM XXIII as a Non-NRSRO rating. The transaction closed on May 02, 2019. It had a reinvestment period, which ended on April 15, 2026. It has a maturity date of April 15, 2034. The Dealer and Trustee are Morgan Stanley and Citibank, respectively. The issued notes are collateralized by 100.0 senior secured loans, cash, and eligible investments with the balance of the portfolio consisting of -99.0 second lien loans and senior unsecured loans. Sculptor Loan Management serves as the collateral manager.

#### **Quantitative Analysis**

#### **Key Credit Metrics**

Metrics	Number
SENIOR TRANCHE SUBORDINATION (%)	32.8
DIVERSITY SCORE	68
EJR WEIGHTED AVERAGE RATING SCORE	3554.0
WEIGHTED AVERAGE LIFE (Years)	4.6
CCC+ OR LESS (%)	4.3

As of February 26, 2023, the total balance of the underlying assets was approximately \$492.4M. The diversity score of the portfolio was 68. Egan-Jones's weighted average rating score and weighted average life (years) of the collateral were 3554.0 and 4.6, respectively. Approximately 4.3% of the portfolio's assets were rated CCC+ or less by other agencies. Senior tranche subordination was 32.79%.



#### **Portfolio Characteristics**

#### **Industry Concentration**

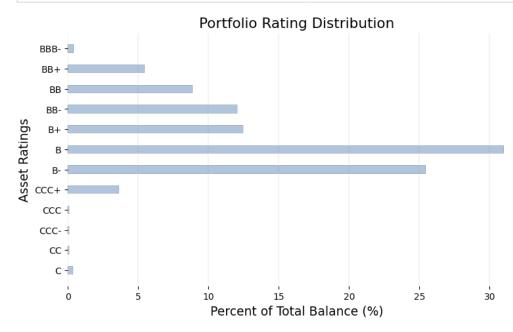
Top 5 asset industries	Current Balance (M)	Percentage (%)	Gross Coupon (%)	<b>Gross Margin</b>	Market Price (\$)
Healthcare & Pharmaceuticals	57.5	11.8	8.4	3.8	92.1
Construction & Building	37.6	7.7	7.4	3.0	97.0
High Tech Industries	34.7	7.1	8.3	3.7	95.5
Hotel, Gaming & Leisure	29.9	6.2	7.7	3.1	98.9
Retail	28.9	5.9	8.2	3.5	97.0

#### Top 10 Industry Contribution



#### **Rating of Underlying Assets**

Bottom 5 asset ratings	Current Balance (M)	Percentage (%)	Gross Coupon (%)	<b>Gross Margin</b>	Market Price (\$)
CCC+	17.6	3.6	8.7	4.1	81.8
CCC	0.4	0.1	11.5	6.8	78.6
CCC-	0.4	0.1	7.3	2.8	92.3
CC	0.5	0.1	5.7	1.0	7.8
С	1.9	0.4	9.9	5.3	48.9

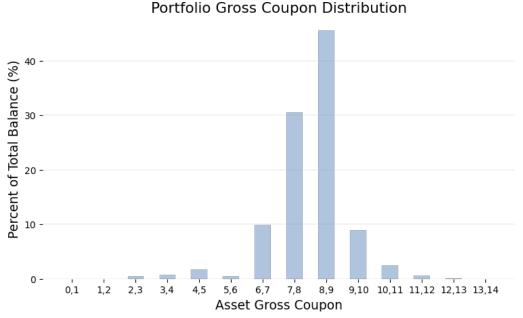


The current ratings of the underlying assets range from BBB- to C. An amount equal to 4.3% of the underlying assets have ratings equal to or below CCC+, with a total balance of \$20.9M. (Note: The current current ratings are other agencies ratings as of February 01, 2023.)



#### **Gross Coupon of Underlying Assets**

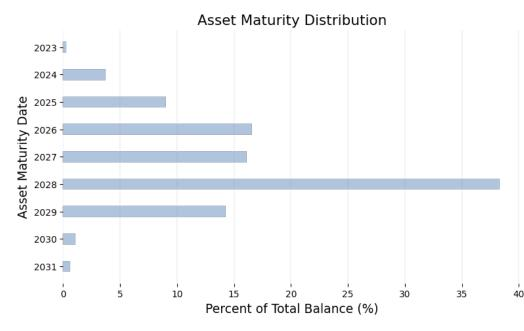
Top 5 Gross Coupon Range	Current Balance (M)	Percentage (%)	Gross Coupon (%)	<b>Gross Margin</b>	Market Price (\$)
≥8% but <9%	221.5	45.5	8.4	3.8	95.9
≥7% but <8%	148.5	30.5	7.5	3.0	98.1
≥6% but <7%	48.3	9.9	6.7	2.1	99.5
≥9% but <10%	43.6	9.0	9.4	4.7	91.4
≥10% but <11%	12.1	2.5	10.3	5.7	91.9



Gross coupon of the underlying assets ranges from 0.0% to 12.6%. The weighted average gross coupon of the portfolio is approximately 8.1.

#### Maturity of Underlying Assets by Current Balance

Top 5 Asset Maturity Range	Current Balance (M)	Percentage (%)	Gross Coupon (%)	<b>Gross Margin</b>	Market Price (\$)
2028	186.3	38.3	8.1	3.6	96.5
2026	80.6	16.6	8.2	3.5	96.5
2027	78.5	16.1	8.2	3.6	91.2
2029	69.4	14.3	8.0	3.5	97.9
2025	43.8	9.0	8.0	3.3	94.1



The underlying assets have maturity dates from November 13, 2023 to July 15, 2031. 14.9% of the underlying assets will mature within 3 years, while another 50.3% of the underlying assets have maturities beyond 5 years.

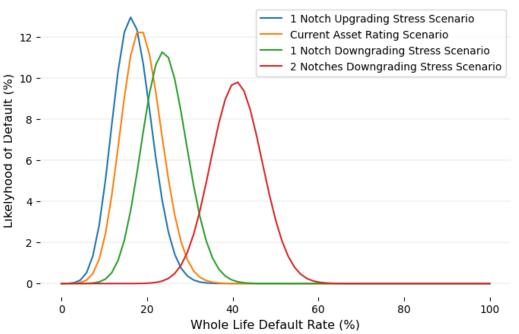


#### **Senority of Underlying Assets**

	Current Balance (M)	Percentage (%)	Gross Coupon (%)	Gross Margin	Market Price (\$)
Senior Secured	486.5	100.0	8.1	3.5	95.9

There are 422 non-default assets (with seniority information available) in the underlying collateral pool, 100.0% are senior secured loans, and 0% with lower seniority.

#### **Sensitivity Analysis**



Portfolio Whole Life Default Rate Distribution

In EJR's view, ratings on loans may be upgraded or downgraded with little notice. In EJR's optimistic case, we assumed an one notch upgrade the to underlying assets. In EJR's stress casees, we assumed one or two notch cut to the underlying assets to reflect possible market pressure. According to EJR's Default Probability Table, the optimistic case, base case, one notch cut and two notches cut casees weighted average whole life default rate of probability are 16.7%, 18.8%, 24.2% and 40.9%, respectively.

#### **Estimated Loss Information**

Estimated loss is one of the key considerations in EJR's structured finance ratings. In times of stress when economic conditions are deteriorating, default rates and loss severity are more likely to increase relative to a portfolio's initial or base case default and loss severity levels. EJR believes a tranche with higher rating should be able to withstand greater stress and sustain lower losses than a tranche with a lower rating. For example, a tranche with AAA rating should be able to survive the great depression scenario (the highest default and loss severity levels experienced if they were to occur in the future). A 'AA' rated tranche would be more susceptible to an adverse economic impact than the 'AAA' rated tranche, but nonetheless should be able to withstand such effects better than a tranche with a lower rating. EJR creates different stress levels based on different target tranche ratings (from AAA to B+). The detailed estimated loss (%) information of each tranche under each stress level is detailed in the below table:

Stress Level	X	AR	B1R	B2R	CR	DR	ER
AAA (sf) Stress	0	0	0	2.7	0	55.1	86.2
AA+ (sf) Stress	0	0	0	2.5	0	35.7	82.6
AA (sf) Stress	0	0	0	2.5	0	33.0	81.9
AA- (sf) Stress	0	0	0	2.5	0	30.3	81.2
A+ (sf) Stress	0	0	0	2.5	0	6.2	73.7
A (sf) Stress	0	0	0	2.5	0	4.0	72.2
A- (sf) Stress	0	0	0	2.5	0	1.8	70.7
BBB+ (sf) Stress	0	0	0	2.5	0	0	54.8
BBB (sf) Stress	0	0	0	2.5	0	0	52.3
BBB- (sf) Stress	0	0	0	2.5	0	0	49.7
BB+ (sf) Stress	0	0	0	2.5	0	0	7.0
BB (sf) Stress	0	0	0	2.5	0	0	0
BB- (sf) Stress	0	0	0	2.5	0	0	0
B+ (sf) Stress	0	0	0	2.5	0	0	0
B (sf) Stress	0	0	0	2.5	0	0	0
B- (sf) Stress	0	0	0	2.5	0	0	0
CCC+ (sf) Stress	0	0	0	2.5	0	0	0
CCC (sf) Stress	0	0	0	2.5	0	0	0
CCC- (sf) Stress	0	0	0	2.5	0	0	0
CC (sf) Stress	0	0	0	2.5	0	0	0
C (sf) Stress	0	0	0	2.5	0	0	0
D (sf) Stress	0	0	0	2.5	0	0	0

#### **Tranche Summary**

#### Tranche X

	7	<b>Fitle</b>			Value		Ti	itle		Value
	ORIGINAL BA	LANCE (\$ Mill	ion)		3.0		IC TEST TRIGGER			
	CURRENT BA	ALANCE (\$ Mil	lion)		0.8		CURR	ENT IC		164.9
TR	ANCHE SPEC					OC TEST TRIGGER				121.6
	EJR MODEL IMPLIED RATING				AAA (sf)			ENT OC		130.6
	UNCOVERED BALANCE (assets at MV) (\$ Million)						VERED RATI			
UNCOV	ERED BALANO	CE (assets at F	Par) (\$ N	1illion)		UNCO	VERED RATI	O (assets	at Par) (%	⁄o)
				Ca	shflow Com	position				
350 -	Interest (Stress Principal Paym	sed Scenario) ent (Stressed Sc	enario)							
<del>a</del> 300 -	Interest (Curre	nt Scenario) ent (Current Sce	pario)						_	
250 -	Principal Paym	ent (Current Sce	nario)							
(i) J500 (i) Thousand (ii) Thousand (iii) T50 - (iii) T50 - (iii) T50 -										
v (i)										
0 150 - 4										
ö 100 -										
50 -										
ר 0		1					1			
2023-01	2023-02	2023-03		2023-04	20	13-05	2023-06	2	023-07	2023-08
L	20	L		20	ہے Payment T	me	L	L	,-	L
	Payment (Stressed Payment (Current		Princ	ipal Paym	ent and Rem	ain Balan	ce _			tressed Scenario) urrent Scenario)
350 -										- 0.7
(pu										- 0.6 =
- 00E II										oiii
د ۲ 250 -										- 0.5 E
. <u></u>					$\mathbf{X}$					i) p
- 200 -										- 0.4 e
ű,										- 03 8
e 150 -										e Re
- 001 clb										- 0.6 - - 0.5 - - 0.4 - - 0.4 (in Million) - 0.2 - Balance Remained - 0.2 - - 0.2 -
Ē										Ba
50 -										- 0.1
07 2023-01	2023-02	2023-03		2023-04	2023-05		2023-06	2023.01		r 0.0 ع <sup>يريني</sup>
202	202	202-		202-	202		201-	2025	202	,-
				Р	ayment Time					

The charts reflects the remaining balance and cashflow forcasting under a) current default and recovery scenario and b) AAA (sf) stress level default and recovery scenario, assuming 50% loss will happen evenly in the first 2 years. The current principal balance of the tranche is \$0.8M. Under current default and recovery scenario, the payment window for this tranche ranges from Apr 17, 2023 to Jul 17, 2023. By the end of the payment period (Jul 17, 2023), the principal balance should be paid in full. Total interest payments of the tranche will approximately \$0.0M. Under AAA (sf) default and recovery scenario, the payment window for this tranche ranges from Apr 17, 2023 to Jul 17, 2023), the principal balance should be paid in full. Total interest payments of the tranche ranges from Apr 17, 2023 to Jul 17, 2023. By the end of the payment period (Jul 17, 2023), the principal balance should be paid in full. Total interest payments of the tranche ranges from Apr 17, 2023 to Jul 17, 2023. By the end of the payment period (Jul 17, 2023), the principal balance should be paid in full. Total interest payments of the tranche ranges from Apr 17, 2023 to Jul 17, 2023. By the end of the payment period (Jul 17, 2023), the principal balance should be paid in full. Total interest payments of the tranche will approximately \$0.0M.



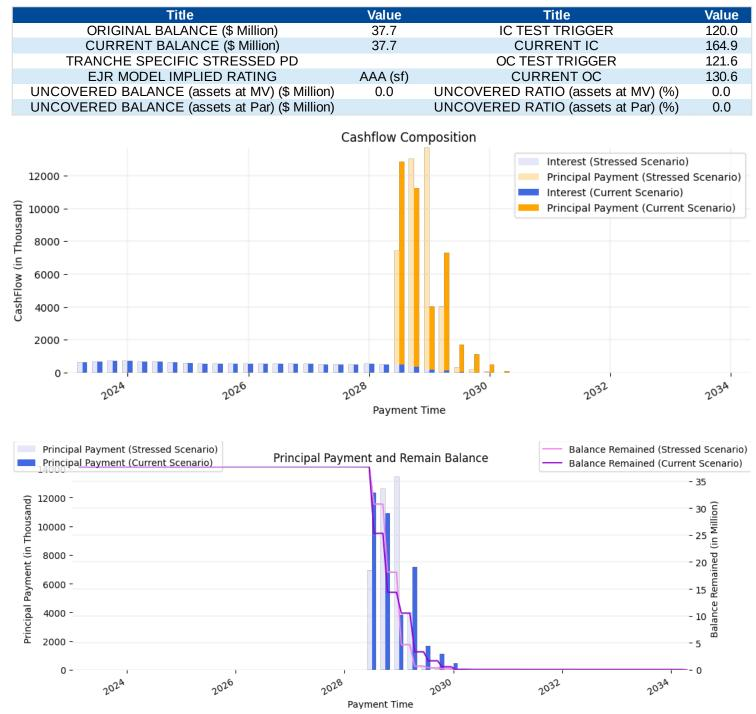
#### **Tranche AR**

Title	Val	ue	Title	Value
ORIGINAL BALANCE (\$ Millio	n) 320	.0 IC	TEST TRIGGER	120.0
CURRENT BALANCE (\$ Millio			CURRENT IC	164.9
TRANCHE SPECIFIC STRESSE			TEST TRIGGER	121.6
EJR MODEL IMPLIED RATIN			URRENT OC	130.6
UNCOVERED BALANCE (assets at M)			RATIO (assets at MV) (%)	0.0
UNCOVERED BALANCE (assets at Pa	r) (\$ Million)	UNCOVERED	RATIO (assets at Par) (%)	0.0
	Cashflo	w Composition		
		<u> </u>	Interest (Stressed Scenario)	
35000 -			Principal Payment (Stressed	Scenario)
			Interest (Current Scenario)	
· 30000 -			Principal Payment (Current	Scenario)
25000 -				
<u>e</u>				
(p 30000 - 25000 - Lij 20000 - 15000 -	1111 .11			
<u>6</u> 15000 -				
R				
ථි 10000 -				
5000				
5000 -				
0-				
2024 2026	2028	2030	2032	2034
10 10		/ment Time	10	10
	Fd	ment nine		
			1	
Principal Payment (Stressed Scenario) Principal Payment (Current Scenario)	Principal Payment ar	d Remain Balance	Balance Remained (Stress     Balance Remained (Curren	
40000 -			— Balance Remained (Currel	
35000 -				- 300
2 35000 -				- 250 =
قع 30000 - 🗸 🗸 🖉				- 250 (noillin Million
ال ا				- 200 등
ie 2000 -				red ()
j 20000 -				<u> </u>
35000 -       -         30000 -       -         25000 -       -         20000 -       -         15000 -       -				- 150 - Kemai
g 15000 -				
				- 100 Balance
	·····			- 50 🗳
± 5000 -				
0 -			1	- 0
2024 2026	2028	2030	2032 2034	
	Payment	Time		

The charts reflects the remaining balance and cashflow forcasting under a) current default and recovery scenario and b) AAA (sf) stress level default and recovery scenario, assuming 50% loss will happen evenly in the first 2 years. The current principal balance of the tranche is \$320.0M. Under current default and recovery scenario, the payment window for this tranche ranges from Apr 17, 2023 to Apr 16, 2029. By the end of the payment period (Apr 16, 2029), the principal balance should be paid in full. Total interest payments of the tranche will approximately \$0.1M. Under AAA (sf) default and recovery scenario, the payment window for this tranche ranges from Apr 17, 2023 to Oct 15, 2031. By the end of the payment period (Oct 15, 2031), the principal balance should be paid in full. Total interest payments of the tranche will approximately \$0.1M.



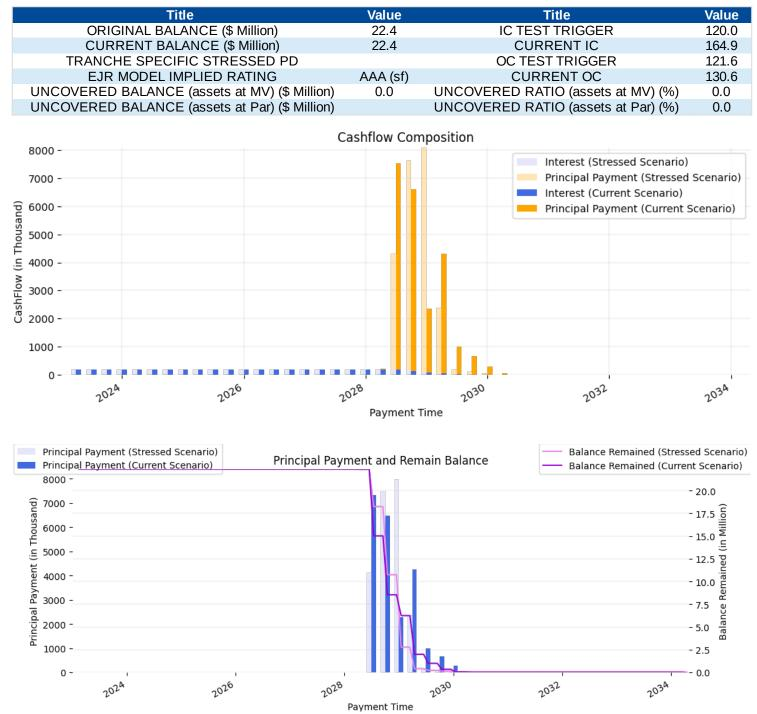
#### Tranche B1R



The charts reflects the remaining balance and cashflow forcasting under a) current default and recovery scenario and b) AAA (sf) stress level default and recovery scenario, assuming 50% loss will happen evenly in the first 2 years. The current principal balance of the tranche is \$37.6M. Under current default and recovery scenario, the payment window for this tranche ranges from Apr 17, 2023 to Oct 15, 2031. By the end of the payment period (Oct 15, 2031), the principal balance should be paid in full. Total interest payments of the tranche will approximately \$0.0M. Under AAA (sf) default and recovery scenario, the payment window for this tranche ranges from Apr 17, 2023 to Oct 15, 2031. By the end of the payment period (Oct 15, 2031), the principal balance should be paid in full. Total interest payments of the tranche ranges from Apr 17, 2023 to Oct 15, 2031. By the end of the payment period (Oct 15, 2031), the principal balance should be paid in full. Total interest payments of the tranche ranges from Apr 17, 2023 to Oct 15, 2031. By the end of the payment period (Oct 15, 2031), the principal balance should be paid in full. Total interest payments of the tranche will approximately \$0.0M.



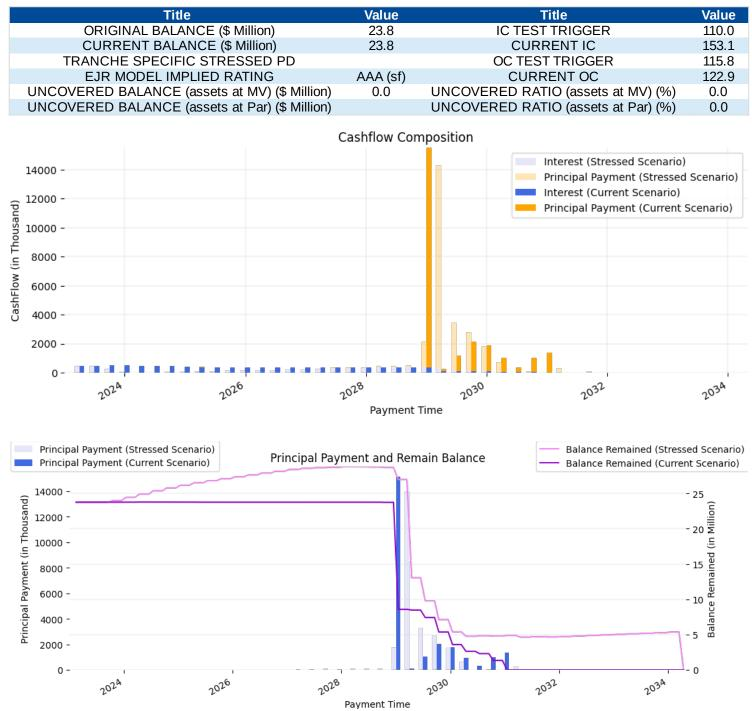
#### Tranche B2R



The charts reflects the remaining balance and cashflow forcasting under a) current default and recovery scenario and b) AAA (sf) stress level default and recovery scenario, assuming 50% loss will happen evenly in the first 2 years. The current principal balance of the tranche is \$22.4M. Under current default and recovery scenario, the payment window for this tranche ranges from Apr 15, 2023 to Oct 15, 2031. By the end of the payment period (Oct 15, 2031), the principal balance should be paid in full. Total interest payments of the tranche will approximately \$0.0M. Under AAA (sf) default and recovery scenario, the payment window for this tranche ranges from Apr 15, 2023 to Oct 15, 2031. By the end of the payment period (Oct 15, 2031), the principal balance should be paid in full. Total interest payments of the tranche ranges from Apr 15, 2023 to Oct 15, 2031. By the end of the payment period (Oct 15, 2031), the principal balance should be paid in full. Total interest payments of the tranche ranges from Apr 15, 2023 to Oct 15, 2031. By the end of the payment period (Oct 15, 2031), the principal balance should be paid in full. Total interest payments of the tranche ranges from Apr 15, 2023 to Oct 15, 2031. By the end of the payment period (Oct 15, 2031), the principal balance should be paid in full. Total interest payments of the tranche will approximately \$0.0M.



#### Tranche CR



The charts reflects the remaining balance and cashflow forcasting under a) current default and recovery scenario and b) AAA (sf) stress level default and recovery scenario, assuming 50% loss will happen evenly in the first 2 years. The current principal balance of the tranche is \$23.8M. Under current default and recovery scenario, the payment window for this tranche ranges from Apr 17, 2023 to Oct 15, 2031. By the end of the payment period (Oct 15, 2031), the principal balance should be paid in full. Total interest payments of the tranche will approximately \$0.0M. Under AAA (sf) default and recovery scenario, the payment window for this tranche ranges from Apr 17, 2023 to Oct 15, 2031), the principal balance should be paid in full. Total interest payments of the tranche ranges from Apr 17, 2023 to Oct 15, 2031. By the end of the payment period (Oct 15, 2031), the principal balance should be paid in full. Total interest payments of the tranche ranges from Apr 17, 2023 to Oct 15, 2031. By the end of the payment period (Oct 15, 2031), the principal balance should be paid in full. Total interest payments of the tranche ranges from Apr 17, 2023 to Oct 15, 2031. By the end of the payment period (Oct 15, 2031), the principal balance should be paid in full. Total interest payments of the tranche will approximately \$0.0M.

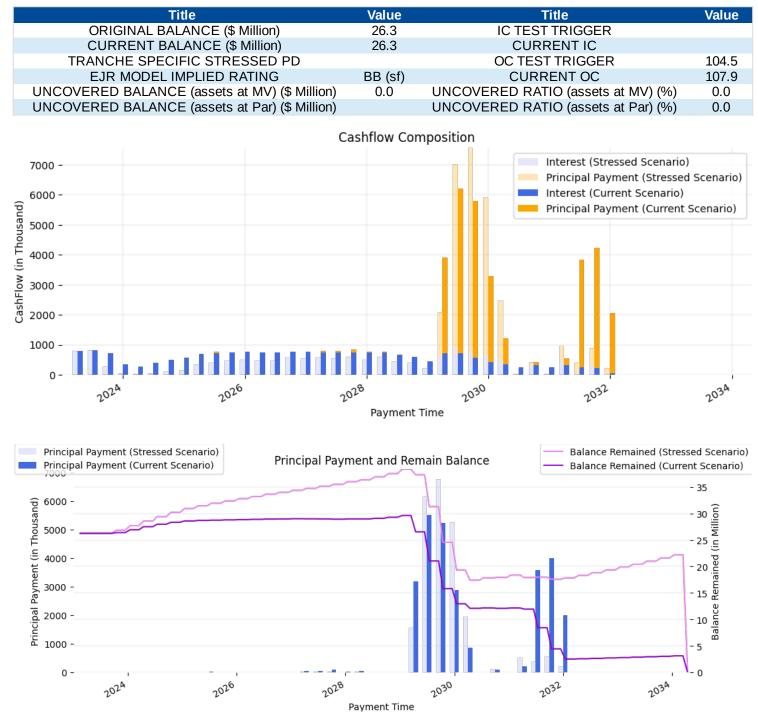


#### **Tranche DR**



The charts reflects the remaining balance and cashflow forcasting under a) current default and recovery scenario and b) BBB+ (sf) stress level default and recovery scenario, assuming 50% loss will happen evenly in the first 2 years. The current principal balance of the tranche is \$30.0M. Under current default and recovery scenario, the payment window for this tranche ranges from Apr 17, 2023 to Oct 15, 2031. By the end of the payment period (Oct 15, 2031), the principal balance should be paid in full. Total interest payments of the tranche will approximately \$0.0M. Under BBB+ (sf) default and recovery scenario, the payment window for this tranche ranges from Apr 17, 2023 to Oct 15, 2031), the principal balance should be paid in full. Total interest payments of the tranche ranges from Apr 17, 2023 to Oct 15, 2031. By the end of the payment period (Oct 15, 2031), the principal balance should be paid in full. Total interest payments of this tranche ranges from Apr 17, 2023 to Oct 15, 2031. By the end of the payment period (Oct 15, 2031), the principal balance should be paid in full. Total interest payments of the tranche will approximately \$0.0M.

#### **Tranche ER**



The charts reflects the remaining balance and cashflow forcasting under a) current default and recovery scenario and b) BB (sf) stress level default and recovery scenario, assuming 50% loss will happen evenly in the first 2 years. The current principal balance of the tranche is \$26.2M. Under current default and recovery scenario, the payment window for this tranche ranges from Apr 17, 2023 to Jan 15, 2032. By the end of the payment period (Jan 15, 2032), the principal balance should be paid in full. Total interest payments of the tranche will approximately \$0.0M. Under BB (sf) default and recovery scenario, the payment window for this tranche ranges from Apr 17, 2023 to Jan 15, 2032. By the end of the payment period (Jan 15, 2032), the principal balance should be paid in full. Total interest payments of the tranche ranges from Apr 17, 2023 to Jan 15, 2032. By the end of the payment period (Jan 15, 2032), the principal balance should be paid in full. Total interest payments of the tranche ranges from Apr 17, 2023 to Jan 15, 2032. By the end of the payment period (Jan 15, 2032), the principal balance should be paid in full. Total interest payments of the tranche will approximately \$0.0M.



#### EJR's Key Rating Features & Differences Compare With Other NRSROs

Below is a summary of EJR's approach (see our Methodology for a more complete description):

1. Our rating is derived from estimated losses.

2. The probabilities of default utilized are generally more conservative than industry standards.

3. Generally, our ratings are more heavily model driven and take into account fewer subjective / qualitative assumptions.

4. Generally, EJR updates the cashflow and ratings monthly based on the availability of the trustee reports.

5. EJR's analysis is conducted using information and cash flow engines supplied by a recognized industry service provider.

#### **Difference Between Implied Rating and Assigned Rating**

There is no difference between model implied rating and final assigned rating.



#### SEC Rule 17g-7(a) Disclosure

Below are the disclosures as required by Paragraph (a) of Rule 17g-7.

## **1.** The symbol in the rating scale used to denote the credit rating categories and notches within categories and the identity of the obligor, security, or money market instrument as required by Paragraph (a)(1)(ii)(A) of Rule 17g-7:

There are three notches in each of EJR's rating category (e.g., A-(sf), A(sf) and A+(sf) for category A(sf)) except for AAA(sf), CC(sf), C(sf) and D(sf).

### 2. The version of the procedure or methodology used to determine the credit rating as required by Paragraph (a)(1)(ii) (B) of Rule 17g-7:

We are using the EJR CLO Methodology (Non-NRSRO) version 1a published by December 1, 2022, the General Methodology for Rating Asset Backed and Structured Finance Obligations version 2a published by December 1, 2022.

### **3.** The main assumptions and principles used in constructing the procedures and methodologies used to determine the credit rating as required by Paragraph (a)(1)(ii)(C) of Rule 17g-7:

The credit rating assigned reflects EJR's judgement regarding the future credit quality of the issue. The major assumptions used to construct the methodologies include: 1) Past data reflects the performance and credit worthiness of the pooled assets and is useful for analysis. 2) Financial and credit information that EJR gets from the issuer or the third party is reliable and accurate. 3) The economy and regulation policies will remain stable in the foreseeable future. Specific quantitative assumptions used in this credit analysis applied to the collateral assets, which include Default Rate and Recovery Rate. According to the methodology, EJR converts the collateral assets into numbers of identical independent assets with the same default rate and recovery rate. The number of these converted assets is the Diversity Score.

#### 4. The potential limitations of the credit rating as required by Paragraph (a)(1)(ii)(D) of Rule 17g-7:

EJR's rating pertains solely to EJR's view of current and prospective credit quality. EJR's rating does not address pricing, liquidity or other risks associated with holding investments in the issuer. EJR ratings 1) Are not intended to address the value, price, price stability, liquidity, suitability, or merit of an investment. 2) Do not address investment merit, whether a particular rated security is suitable for a particular investor or suitable for an investor's risk tolerance. 3) Do not address whether the expected return of a particular investment is adequate for the inherent risk. 4) Do not address whether the market value of the security will remain stable over time. 5) Are not exact measures of the probability of default but are instead expressions of the relative credit risk of issuers and debt instruments. 6) Are not recommendations to buy, sell or hold any security.

### 5. Information on the uncertainty of the credit rating as required by Paragraph (a)(1)(ii)(E) of Rule 17g-7:

EJR's rating is dependent on numerous factors including the reliability, accuracy, and quality of the data used in determining the credit rating. The data is sourced from issuers' publicly disclosed reports, or from third-party data vendors. For solicited rating reports, EJR may also use the information provided by the client. In some cases, the information is limited because of issues such as the lack of reported data. Such shortcomings are not always readily apparent. EJR aims to identify such shortcomings and make adjustments using its best judgement.

### 6. Whether and to what extent third-party due diligence services have been used in taking the rating action as required by Paragraph (a)(1)(ii)(F) of Rule 17g-7:

EJR does not utilize third-party due diligence services.

### 7. How servicer or remittance reports were used, and with what frequency, to conduct surveillance of the credit rating as required by Paragraph (a)(1)(ii)(G) of Rule 17g-7:

EJR did not conduct surveillance of this rating.



### 8. Adescription of the data that were relied upon for the purpose of determining the credit rating as required by Paragraph (a)(1)(ii)(H) of Rule 17g-7:

EJR uses a third-party data vendor obtain essential data for ratings on this ABS product.

### 9. Astatement containing an overall assessment of the quality of information available and considered in the credit rating as required by Paragraph (a)(1)(ii)(I) of Rule 17g-7:

The information used in this analysis is generally of high quality.

#### 10. Information relating to conflicts of interest as required by Paragraph (a)(1)(ii)(J) of Rule 17g-7:

This rating is unsolicited.

### **11.** An explanation or measure of the potential volatility of the credit rating as required by Paragraph (a)(1)(ii)(K) of Rule 17g-7:

EJR's rating aims to assess the possible loss of investing in the obligations. Factors which affect such projection, and in turn EJR's rating, include changes in the credit worthiness of the collateral assets, changes in the correlation between them, and overall economic changes.

### 12. Information on the content of the credit rating as required by Paragraph (a)(1)(ii)(L) of Rule 17g-7:

1) Historical performance can be found on https://portal.egan-jones.com/client/fast/clo.aspx 2) As discussed in EJR's CLO Methodology, EJR attempts to calculate the weighted average default probability of the portfolio by using EJR's Weighted Average Rating Score (WARS) approach. EJR's ratings of CLO tranches are based on the estimated losses (EL) generated by applying default scenarios based on likelihood of occurrence. However, EJR's credit ratings are not based on absolute measures of probability of default and expected loss. EJR's credit ratings are opinions about the relative creditworthiness of an entity or an instrument.

### 13. Information on the sensitivity of the credit rating to assumptions as required by Paragraph (a) (1)(ii)(M) of Rule 17g-7:

See the section in this report entitled "Stress Analysis".

# 14. If the credit rating is assigned to an asset-backed security, a description of: (i) the representations, warranties, and enforcement mechanisms available to investors; and (ii) how they differ from the representations, warranties, and enforcement mechanisms in issuances of similar securities, as required by Paragraph (a)(1)(ii)(N) of Rule 17g-7: :

Such information in this analysis is non-public. Hence EJR has determined that this disclosure doesn't apply to this report.

#### Disclaimer

THIS RATING IS ISSUED IN RESPECT OF AN "ASSET-BACKED SECURITY". EGAN-JONES RATINGS COMPANY IS NOT REGISTERED AS A NATIONALLY RECOGNIZED STATISTICAL RATING ORGANIZATION IN RESPECT OF "ASSET-BACKED SECURITIES" AND THE RATING IS NOT BEING ISSUED OR MAINTAINED BY EGAN-JONES IN ITS CAPACITY AS AN NRSRO. EGAN-JONES MAKES NO REPRESENTATION OR WARRANTY THAT ANY SUCH NON-NRSRO RATING MEETS ANY CONDITIONS OR REQUIREMENTS FOR USE OF A RATING.





#### ATTESTATION FORM

In compliance with the US Securities and Exchange Commission (SEC) Rule 17g-7(a), the Egan-Jones analyst who published the report is responsible for the rating action and to the best knowledge of the person:

1) No part of the credit rating was influenced by any other business activities,

2) The credit rating was based solely upon the merits of the obligor, security, or money market instrument being rated, and

3) The credit rating was an independent evaluation of the credit risk of the obligor, security, or money market instrument.

#### Analyst Signature:

THE QUANT TEAM Date Prepared 02/26/23

#### **Reviewer Signature:**

THE QUANT TEAM Date Prepared 02/26/23