Saranac CLO VI Rating Report

Tranche Name	EJR Final Rating Non-NRSRO Rating
A1R	AAA (sf)
A2FR	AAA (sf)
В	AAA (sf)
C1R	A+ (sf)
CFR	BBB+ (sf)
D	BB+ (sf)
E	BB- (sf)



Ratings Group Contact ratings@egan-jones.com (844) 495 5244

Prepared on 11/25/22

Copyright Egan-Jones Ratings (EJR). No secondary distribution. The above EJR ratings are Non-NRSRO.

Rating Summary

Tranche Name	EJR Implied Rating	EJR Final Rating NonNRSRO Rating	Other NRSROs EJR Equivalent Rating	Current Interest OC (%)	Current Principal OC (%)	Subordin	rrent hation ¹ (%) ets at Par	Interest Rate
A1R	AAA (sf)	AAA (sf)	AAA	129.4	192.5	30.5	38.8	L_3MO + 1.14
A2FR	AAA (sf)	AAA (sf)	AAA	129.4	192.5	25.0	34.0	N/A
В	AAA (sf)	AAA (sf)	AA	129.4	192.5	12.7	23.2	L_3MO + 2.05
C1R	A+ (sf)	A+ (sf)	A-	119.8	175.4	5.8	17.1	L_3MO + 2.99
CFR	BBB+ (sf)	BBB+ (sf)	A-	119.8	175.4	5.8	17.1	N/A
D	BB+ (sf)	BB+ (sf)	BB+	112.0	158.4	-0.9	11.2	L_3MO + 3.54
E	BB- (sf)	BB- (sf)	B+	106.0		-6.5	6.3	L_3MO + 6.40

Note: The data used in the analysis of this report was updated on

1. Current Subordination = (Collateral Value- (Pari-Passu Balance + Senior Balance)) / Collateral Value

MV = Market prices reported by the trustee on the latest report (when available)

Par = Par Value

Transaction Summary

We are providing the rating of Saranac CLO VI as a Non-NRSRO rating. The transaction closed on August 13, 2018. It had a reinvestment period, which ended on August 13, 2023. It has a maturity date of August 13, 2031. The Dealer and Trustee are Jefferies and U.S. Bank, respectively. The issued notes are collateralized by 98.1 senior secured loans, cash, and eligible investments with the balance of the portfolio consisting of -97.1 second lien loans and senior unsecured loans. Saranac CLO Management serves as the collateral manager.

Quantitative Analysis

Key Credit Metrics

Metrics	Number
SENIOR TRANCHE SUBORDINATION (%)	25.0
DIVERSITY SCORE	66
EJR WEIGHTED AVERAGE RATING SCORE	3888.6
WEIGHTED AVERAGE LIFE (Years)	4.2
CCC+ OR LESS (%)	12.3

As of November 25, 2022, the total balance of the underlying assets was approximately \$352.4M. The diversity score of the portfolio was 66. Egan-Jones's weighted average rating score and weighted average life (years) of the collateral were 3888.6 and 4.2, respectively. Approximately 12.3% of the portfolio's assets were rated CCC+ or less by other agencies. Senior tranche subordination was 24.97%.

Portfolio Characteristics

Industry Concentration

Top 5 asset industries	Current Balance (M)	Percentage (%)	Gross Coupon (%)	Gross Margin	Market Price (\$)
Healthcare & Pharmaceuticals	38.8	11.1	8.0	4.3	85.0
High Tech Industries	26.7	7.6	7.6	3.9	85.0
Transportation: Consumer	26.5	7.6	7.4	3.7	85.5
Banking, Finance, Insurance & Real Estate	24.4	7.0	6.7	3.0	95.6
Services: Business	23.7	6.8	8.7	4.9	86.8

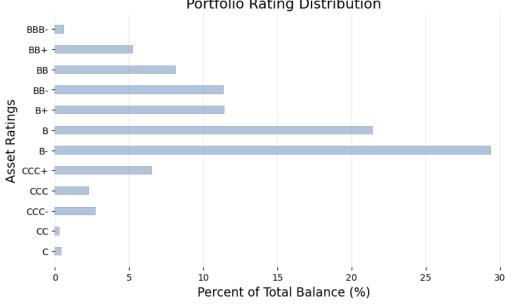
Top 10 Industry Contribution



The top 5 industries constituted 40.0% of the underlying portfolio with a total current balance of \$140.2M. The top 5 industries are Healthcare & Pharmaceuticals. Tech Industries. Transportation: Consumer. Banking, Finance, Insurance & Real Estate. Services: Business, The top 10 industries constituted 64.8% of underlying portfolio with total current balance of \$226.9M.

Rating of Underlying Assets

Bottom 5 asset ratings	Current Balance (M)	Percentage (%)	Gross Coupon (%)	Gross Margin	Market Price (\$)
CCC+	23.0	6.6	6.5	2.8	61.9
CCC	8.1	2.3	8.5	4.4	79.9
CCC-	9.6	2.7	8.3	5.8	49.5
CC	1.0	0.3	8.5	4.0	40.4
С	1.5	0.4	7.7	4.0	33.6



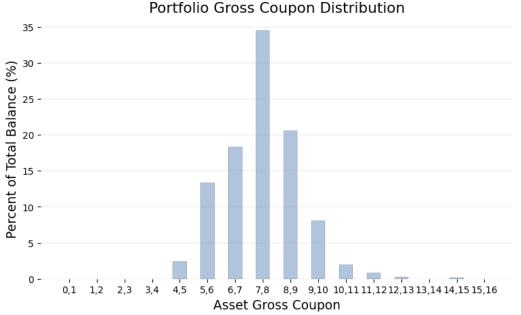
Portfolio Rating Distribution

The current ratings of the underlying assets range from BBB- to C. An amount equal to 12.3% of the underlying assets have ratings equal to or below CCC+, with a total balance of \$43.2M. (Note: The current current ratings are other agencies ratings as of November 01, 2022.)



Gross Coupon of Underlying Assets

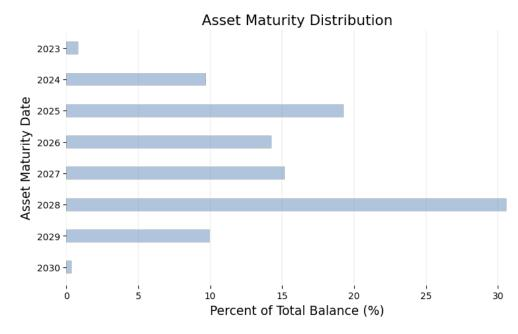
Top 5 Gross Coupon Range	Current Balance (M)	Percentage (%)	Gross Coupon (%)	Gross Margin	Market Price (\$)
≥7% but <8%	120.8	34.5	7.5	3.8	89.5
≥8% but <9%	72.1	20.6	8.4	4.6	82.5
≥6% but <7%	64.0	18.3	6.5	3.0	93.9
≥5% but <6%	46.6	13.3	5.5	2.0	82.0
≥9% but <10%	28.3	8.1	9.4	5.7	76.3



Gross coupon of the underlying assets ranges from 0.0% to 14.2%. The weighted average gross coupon of the portfolio is approximately 7.5.

Maturity of Underlying Assets by Current Balance

Top 5 Asset Maturity Range	Current Balance (M)	Percentage (%)	Gross Coupon (%)	Gross Margin	Market Price (\$)
2028	107.1	30.6	7.3	3.6	91.8
2025	67.4	19.3	7.0	3.6	70.6
2027	53.0	15.1	7.3	3.5	90.2
2026	49.8	14.2	7.9	4.2	83.5
2029	34.9	10.0	7.5	3.9	94.5



The underlying assets have maturity dates from July 31, 2023 to January 24, 2030. 26.4% of the underlying assets will mature within 3 years, while another 43.1% of the underlying assets have maturities beyond 5 years.

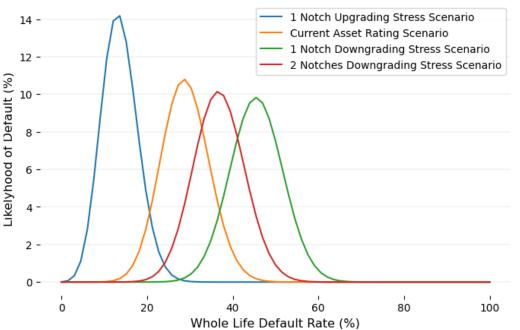


Senority of Underlying Assets

	Current Balance (M)	Percentage (%)	Gross Coupon (%)	Gross Margin	Market Price (\$)
Second Lien	6.6	1.9	10.1	6.4	71.1
Senior Secured	343.6	98.1	7.4	3.8	83.2

There are 759 non-default assets (with seniority information available) in the underlying collateral pool, 98.1% are senior secured loans, and 1.9% with lower seniority.

Sensitivity Analysis



Portfolio Whole Life Default Rate Distribution

In EJR's view, ratings on loans may be upgraded or downgraded with little notice. In EJR's optimistic case, we assumed an notch upgrade one to the underlying assets. In EJR's stress casees, we assumed one or two notch cut to the underlying assets reflect possible market to pressure. According to EJR's Default Probability Table, the optimistic case, base case, one notch cut and two notches cut casees weighted average whole life default rate of probability are 13.7%, 28.9%, 45.5% and 36.8%, respectively.

Estimated Loss Information

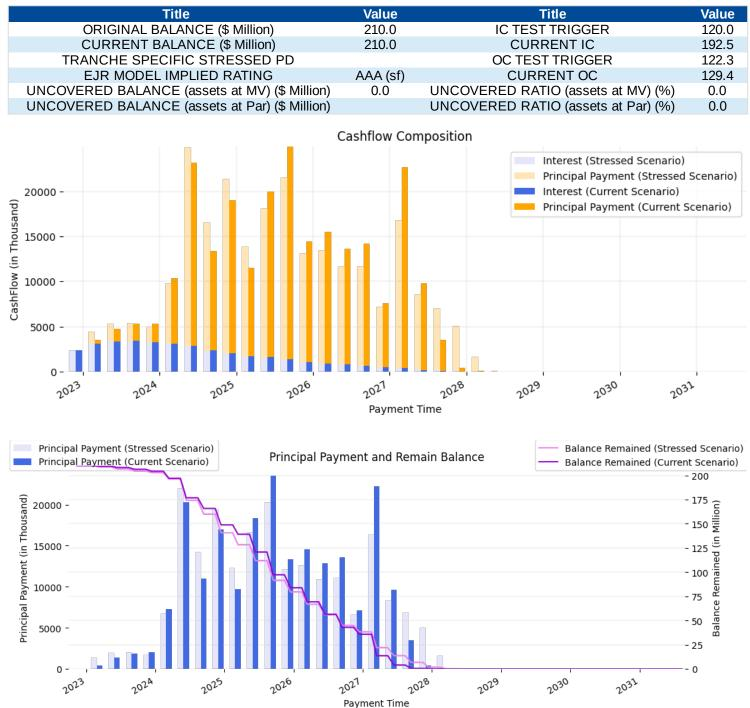
Estimated loss is one of the key considerations in EJR's structured finance ratings. In times of stress when economic conditions are deteriorating, default rates and loss severity are more likely to increase relative to a portfolio's initial or base case default and loss severity levels. EJR believes a tranche with higher rating should be able to withstand greater stress and sustain lower losses than a tranche with a lower rating. For example, a tranche with AAA rating should be able to survive the great depression scenario (the highest default and loss severity levels experienced if they were to occur in the future). A 'AA' rated tranche would be more susceptible to an adverse economic impact than the 'AAA' rated tranche, but nonetheless should be able to withstand such effects better than a tranche with a lower rating. EJR creates different stress levels based on different target tranche ratings (from AAA to B+). The detailed estimated loss (%) information of each tranche under each stress level is detailed in the below table:

AAA (sf) Stress07.7029.547.081.689.8AA+ (sf) Stress08.2010.429.271.588.3AA (sf) Stress08.308.227.069.788.0AA- (sf) Stress06.306.124.967.787.7A+ (sf) Stress06.3007.246.385.2A (sf) Stress06.3006.243.584.7A- (sf) Stress06.3005.440.784.1BBB+ (sf) Stress06.1000.615.078.4BBB (sf) Stress06.2000.412.577.1BBB- (sf) Stress06.100046.2BB+ (sf) Stress06.100023.3BB+ (sf) Stress06.10000.1BB+ (sf) Stress06.20000.1BB+ (sf) Stress06.200000BB+ (sf) Stress06.200000BB+ (sf) Stress06.200000BB+ (sf) Stress06.200000BB+ (sf) Stress06.200000BB+ (sf) Stress06.20000	Stress Level	A1R	A2FR	В	C1R	CFR	D	E
AA (sf) Stress0 8.3 0 8.2 27.0 69.7 88.0 AA- (sf) Stress0 8.3 0 6.1 24.9 67.7 87.7 A+ (sf) Stress0 6.3 00 7.2 46.3 85.2 A (sf) Stress0 6.3 00 6.2 43.5 84.7 A- (sf) Stress0 6.3 00 5.4 40.7 84.1 BBB+ (sf) Stress0 6.1 00 0.6 15.0 78.4 BBB (sf) Stress0 6.2 00 0.4 12.5 77.1 BBB- (sf) Stress0 6.2 00 0.4 12.5 77.1 BBB+ (sf) Stress0 6.1 000 46.2 BB+ (sf) Stress0 6.1 000 23.3 BB+ (sf) Stress0 6.1 000 0.1 BB- (sf) Stress0 6.2 000 0.1 B+ (sf) Stress0 6.2 00 0.0 0.1 B+ (sf) Stress0 6.2		0	7.7	0	29.5	47.0	81.6	89.8
AA- (sf) Stress0 8.3 0 6.1 24.9 67.7 87.7 A+ (sf) Stress0 6.3 00 7.2 46.3 85.2 A (sf) Stress0 6.3 00 6.2 43.5 84.7 A- (sf) Stress0 6.3 00 5.4 40.7 84.1 BBB+ (sf) Stress0 6.1 00 0.6 15.0 78.4 BBB (sf) Stress0 6.2 00 0.4 12.5 77.1 BBB- (sf) Stress0 6.2 00 0.4 12.5 77.1 BBF- (sf) Stress0 6.1 000 46.2 BB (sf) Stress0 6.1 000 23.3 BB- (sf) Stress0 6.1 000 0.1 B+ (sf) Stress0 6.2 00 0.1 0.1 B+ (sf) Stress0 6.2 00 0.1 0.1 B- (sf) Stress0 6.2 0 0.1 <td>AA+ (sf) Stress</td> <td>0</td> <td>8.2</td> <td>0</td> <td>10.4</td> <td>29.2</td> <td>71.5</td> <td>88.3</td>	AA+ (sf) Stress	0	8.2	0	10.4	29.2	71.5	88.3
A+ (sf) Stress0 6.3 00 7.2 46.3 85.2 A (sf) Stress0 6.3 00 6.2 43.5 84.7 A- (sf) Stress0 6.3 00 5.4 40.7 84.1 BBB+ (sf) Stress0 6.1 000.6 15.0 78.4 BBB (sf) Stress0 6.2 000.4 12.5 77.1 BBB- (sf) Stress0 6.2 000.2 10.0 75.8 BB+ (sf) Stress0 6.1 0000 46.2 BB (sf) Stress0 6.1 0000 23.3 BB- (sf) Stress0 6.1 00000.1B+ (sf) Stress0 6.2 00000B+ (sf) Stress0 6.2 00000B+ (sf) Stress0 6.2 00000B+ (sf) Stress0 6.2 00000B+ (sf) Stress0 6.2 00000B- (sf) Stress0 6.2 00000CCC (sf) Stress0 6.2 00000	AA (sf) Stress	0	8.3	0	8.2	27.0	69.7	88.0
A (sf) Stress06.3006.243.584.7A- (sf) Stress06.3005.440.784.1BBB+ (sf) Stress06.1000.615.078.4BBB (sf) Stress06.2000.412.577.1BBB- (sf) Stress06.2000.210.075.8BB+ (sf) Stress06.1000046.2BB (sf) Stress06.1000023.3BB- (sf) Stress06.100000.1B+ (sf) Stress06.200000B+ (sf) Stress06.200000B+ (sf) Stress06.200000B+ (sf) Stress06.200000B+ (sf) Stress06.200000B+ (sf) Stress06.200000B- (sf) Stress06.200000CCC (sf) Stress06.200000	AA- (sf) Stress	0	8.3	0	6.1	24.9	67.7	87.7
A- (sf) Stress0 6.3 00 5.4 40.7 84.1 BBB+ (sf) Stress0 6.1 00 0.6 15.0 78.4 BBB (sf) Stress0 6.2 00 0.4 12.5 77.1 BBB- (sf) Stress0 6.2 00 0.2 10.0 75.8 BB+ (sf) Stress0 6.1 0000 46.2 BB (sf) Stress0 6.1 0000 23.3 BB- (sf) Stress0 6.1 00000.1B+ (sf) Stress0 6.2 00000B (sf) Stress0 6.2 00000B (sf) Stress0 6.2 00000B- (sf) Stress0 6.2 00000B- (sf) Stress0 6.2 00000CCC+ (sf) Stress0 6.2 00000CCC (sf) Stress0 6.2 00000	A+ (sf) Stress	0	6.3	0	0	7.2	46.3	85.2
BBB+ (sf) Stress 0 6.1 0 0 0.6 15.0 78.4 BBB (sf) Stress 0 6.2 0 0 0.4 12.5 77.1 BBB- (sf) Stress 0 6.2 0 0 0.2 10.0 75.8 BB+ (sf) Stress 0 6.1 0 0 0 0 46.2 BB (sf) Stress 0 6.1 0 0 0 23.3 BB- (sf) Stress 0 6.1 0 0 0 0.1 B+ (sf) Stress 0 6.1 0 0 0 0.1 B+ (sf) Stress 0 6.2 0 0 0 0.1 B+ (sf) Stress 0 6.2 0 0 0 0 B+ (sf) Stress 0 6.2 0 0 0 0 B+ (sf) Stress 0 6.2 0 0 0 0 B- (sf) Stress 0 6.2	A (sf) Stress	0	6.3	0	0	6.2	43.5	84.7
BBB (sf) Stress 0 6.2 0 0 0.4 12.5 77.1 BBB- (sf) Stress 0 6.2 0 0 0.2 10.0 75.8 BB+ (sf) Stress 0 6.1 0 0 0 0 46.2 BB (sf) Stress 0 6.1 0 0 0 23.3 BB- (sf) Stress 0 6.1 0 0 0 0.1 B+ (sf) Stress 0 6.1 0 0 0 0.1 B+ (sf) Stress 0 6.2 0 0 0 0.1 B+ (sf) Stress 0 6.2 0 0 0 0 B (sf) Stress 0 6.2 0 0 0 0 B+ (sf) Stress 0 6.2 0 0 0 0 B- (sf) Stress 0 6.2 0 0 0 0 CCC (sf) Stress 0 6.2 0 0 <td>A- (sf) Stress</td> <td>0</td> <td>6.3</td> <td>0</td> <td>0</td> <td>5.4</td> <td>40.7</td> <td>84.1</td>	A- (sf) Stress	0	6.3	0	0	5.4	40.7	84.1
BBB- (sf) Stress 0 6.2 0 0 0.2 10.0 75.8 BB+ (sf) Stress 0 6.1 0 0 0 0 46.2 BB (sf) Stress 0 6.1 0 0 0 0 23.3 BB- (sf) Stress 0 6.1 0 0 0 0 0.1 B+ (sf) Stress 0 6.2 0 0 0 0 0.1 B+ (sf) Stress 0 6.2 0 0 0 0 0 B (sf) Stress 0 6.2 0 0 0 0 0 B (sf) Stress 0 6.2 0 0 0 0 0 B (sf) Stress 0 6.2 0 0 0 0 0 B- (sf) Stress 0 6.2 0 0 0 0 0 CCC (sf) Stress 0 6.2 0 0 0 0	BBB+ (sf) Stress	0	6.1	0	0	0.6	15.0	78.4
BB+ (sf) Stress 0 6.1 0 0 0 46.2 BB (sf) Stress 0 6.1 0 0 0 23.3 BB- (sf) Stress 0 6.1 0 0 0 0 23.3 BB- (sf) Stress 0 6.1 0 0 0 0 0.1 B+ (sf) Stress 0 6.2 0 0 0 0 0 B (sf) Stress 0 6.2 0 0 0 0 0 B (sf) Stress 0 6.2 0 0 0 0 0 B (sf) Stress 0 6.2 0 0 0 0 0 B- (sf) Stress 0 6.2 0 0 0 0 0 CCC+ (sf) Stress 0 6.2 0 0 0 0 0	BBB (sf) Stress	0	6.2	0	0	0.4	12.5	77.1
BB (sf) Stress 0 6.1 0 0 0 0 23.3 BB- (sf) Stress 0 6.1 0 0 0 0 0.1 B+ (sf) Stress 0 6.2 0 0 0 0 0 B (sf) Stress 0 6.2 0 0 0 0 0 B (sf) Stress 0 6.2 0 0 0 0 0 B (sf) Stress 0 6.2 0 0 0 0 0 B- (sf) Stress 0 6.2 0 0 0 0 0 CCC+ (sf) Stress 0 6.2 0 0 0 0 0 CCC (sf) Stress 0 6.2 0 0 0 0 0	BBB- (sf) Stress	0	6.2	0	0	0.2	10.0	75.8
BB- (sf) Stress 0 6.1 0 0 0 0.1 B+ (sf) Stress 0 6.2 0 0 0 0 0 B (sf) Stress 0 6.2 0 0 0 0 0 B- (sf) Stress 0 6.2 0 0 0 0 0 B- (sf) Stress 0 6.2 0 0 0 0 0 CCC+ (sf) Stress 0 6.2 0 0 0 0 0 CCC (sf) Stress 0 6.2 0 0 0 0 0	BB+ (sf) Stress	0	6.1	0	0	0	0	46.2
B+ (sf) Stress 0 6.2 0 0 0 0 0 B (sf) Stress 0 6.2 0 <td< td=""><td>BB (sf) Stress</td><td>0</td><td>6.1</td><td>0</td><td>0</td><td>0</td><td>0</td><td>23.3</td></td<>	BB (sf) Stress	0	6.1	0	0	0	0	23.3
B (sf) Stress 0 6.2 0 0 0 0 0 B- (sf) Stress 0 6.2 0 0 0 0 0 0 CCC+ (sf) Stress 0 6.2 0 0 0 0 0 0 CCC (sf) Stress 0 6.2 0 0 0 0 0	BB- (sf) Stress	0	6.1	0	0	0	0	0.1
B- (sf) Stress 0 6.2 0 0 0 0 0 CCC+ (sf) Stress 0 6.2 0	B+ (sf) Stress	0	6.2	0	0	0	0	0
CCC+ (sf) Stress 0 6.2 0		0	6.2	0	0	0	0	0
CCC (sf) Stress 0 6.2 0 0 0 0 0	B- (sf) Stress	0	6.2	0	0	0	0	0
	CCC+ (sf) Stress	0	6.2	0	0	0	0	0
CCC- (sf) Stress 0 6.2 0 0 0 0 0	CCC (sf) Stress	0	6.2	0	0	0	0	0
	CCC- (sf) Stress	0	6.2	0	0	0	0	0
CC (sf) Stress 0 6.2 0 0 0 0 0	CC (sf) Stress	0	6.2	0	0	0	0	0
C (sf) Stress 0 6.2 0 0 0 0 0	C (sf) Stress	0	6.2	0	0	0	0	0
D (sf) Stress 0 6.2 0 0 0 0 0	D (sf) Stress	0	6.2	0	0	0	0	0



Tranche Summary

Tranche A1R



The charts reflects the remaining balance and cashflow forcasting under a) current default and recovery scenario and b) AAA (sf) stress level default and recovery scenario, assuming 50% loss will happen evenly in the first 2 years. The current principal balance of the tranche is \$210.0M. Under current default and recovery scenario, the payment window for this tranche ranges from Dec 13, 2022 to Mar 13, 2028. By the end of the payment period (Mar 13, 2028), the principal balance should be paid in full. Total interest payments of the tranche will approximately \$0.0M. Under AAA (sf) default and recovery scenario, the payment window for this tranche ranges from Dec 13, 2022 to Mar 13, 2030), the principal balance should be paid in full. Total interest payments of the tranche ranges from Dec 13, 2022 to Mar 13, 2030), the principal balance should be paid in full. Total interest payments of the tranche will approximately \$0.0M.



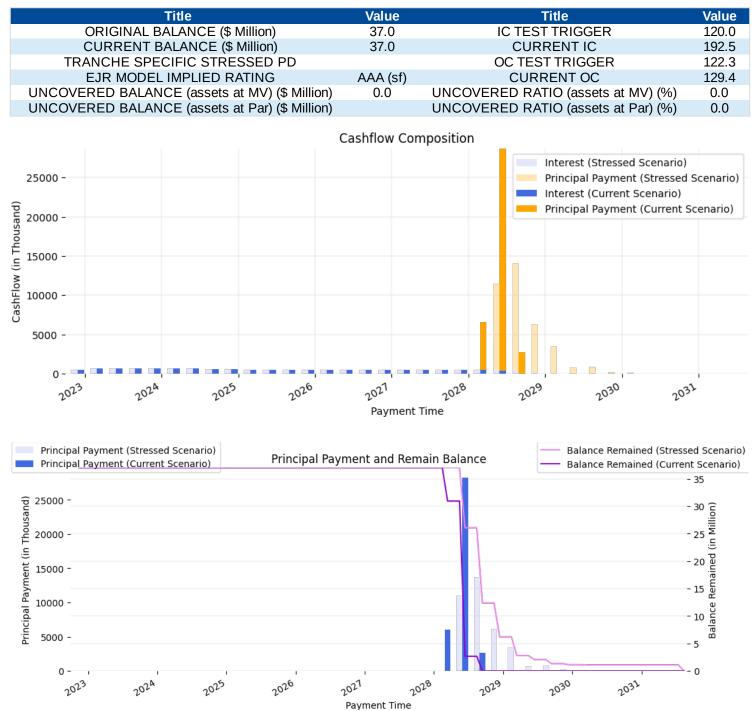
Tranche A2FR

Title		Value		Title	Value
ORIGINAL BALANCE (16.6		ST TRIGGER	120.0
CURRENT BALANCE		16.6		RRENT IC	192.5 122.3
TRANCHE SPECIFIC STR				OC TEST TRIGGER	
EJR MODEL IMPLIED		AAA (sf)		RRENT OC	129.4
UNCOVERED BALANCE (asset		0.0		ATIO (assets at MV) (%)	
UNCOVERED BALANCE (asset	s at Par) (\$ Million)		UNCOVERED R	ATIO (assets at Par) (%)	0.0
	C	ashflow Com	position		
8000 -				Interest (Stressed Scenari Principal Payment (Stress	
7000 - ਓ				Interest (Current Scenario Principal Payment (Curren)
ue solo -				- Thirdpar Payment (curren	it Scenario,
€ 5000 - E 4000					
(pu 6000 - 5000 - 4000 - 3000 -					
dse					
ΰ ₂₀₀₀ -					
1000 -					
2 ^{02³} 2 ^{02⁴} 2 ⁰	2 ⁵ 2026	2021	2028 20	29 2030	031
		Payment Ti			
Principal Payment (Stressed Scenario)	Principal Pav	ment and Rem	ain Balance	Balance Remained (Stre	
Principal Payment (Current Scenario)	rincipal ray			— Balance Remained (Cur	rent Scenario) - 16
8000 -		1			
(p u g 0000 -					- 14 ç
22500		L			- 12
업 6000 -					≥ .⊑
					- 10) ba
Administration of the second s					- 14 (100) - 12 Willion - 10 Willion - 8 Willion - 8 Willion - 8 Willion - 8 Willion - 8 Willion - 9 Willion - 9 Willion
2000 - 2000 -					- 6 - B
2000 -					-4 <u>e</u> 8
1000 -		_			2
2023 2024 2025	2026	2021 202	28 2029	2030 2031	
20- 20- 20-	255	روب Payment Time	201	20- 20-	
		ayment mile			

The charts reflects the remaining balance and cashflow forcasting under a) current default and recovery scenario and b) AAA (sf) stress level default and recovery scenario, assuming 50% loss will happen evenly in the first 2 years. The current principal balance of the tranche is \$16.6M. Under current default and recovery scenario, the payment window for this tranche ranges from Dec 13, 2022 to Jun 13, 2028. By the end of the payment period (Jun 13, 2028), the principal balance should be paid in full. Total interest payments of the tranche will approximately \$0.0M. Under AAA (sf) default and recovery scenario, the payment window for this tranche ranges from Dec 13, 2022 to Mar 13, 2030. By the end of the payment period (Mar 13, 2030), the principal balance should be paid in full. Total interest payments of the tranche will approximately \$0.0M.

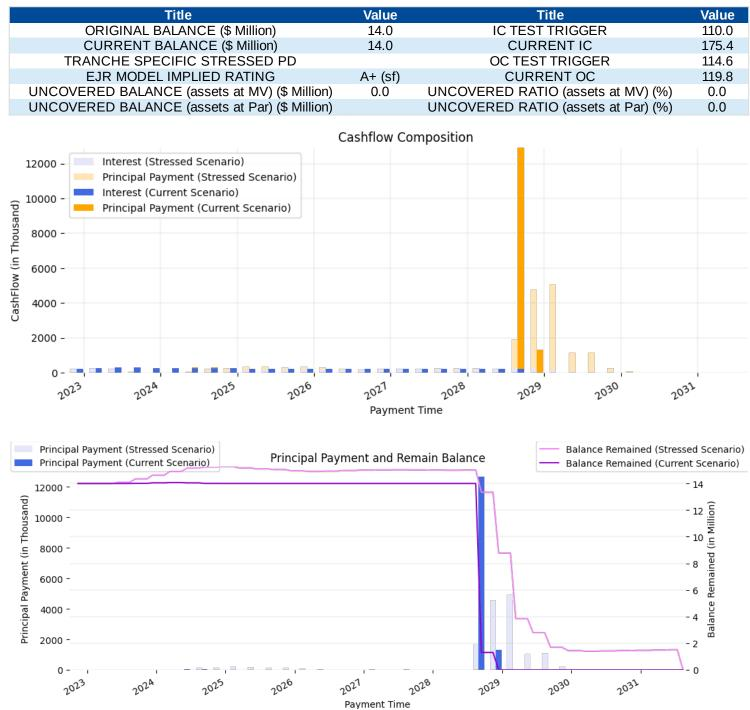


Tranche B



The charts reflects the remaining balance and cashflow forcasting under a) current default and recovery scenario and b) AAA (sf) stress level default and recovery scenario, assuming 50% loss will happen evenly in the first 2 years. The current principal balance of the tranche is \$37.0M. Under current default and recovery scenario, the payment window for this tranche ranges from Dec 13, 2022 to Mar 13, 2030. By the end of the payment period (Mar 13, 2030), the principal balance should be paid in full. Total interest payments of the tranche will approximately \$0.0M. Under AAA (sf) default and recovery scenario, the payment window for this tranche ranges from Dec 13, 2022 to Mar 13, 2030), the principal balance should be paid in full. Total interest payments of the tranche ranges from Dec 13, 2022 to Mar 13, 2030. By the end of the payment period (Mar 13, 2030), the principal balance should be paid in full. Total interest payments of the tranche ranges from Dec 13, 2022 to Mar 13, 2030), the principal balance should be paid in full. Total interest payments of the tranche ranges from Dec 13, 2022 to Mar 13, 2030. By the end of the payment period (Mar 13, 2030), the principal balance should be paid in full. Total interest payments of the tranche will approximately \$0.0M.

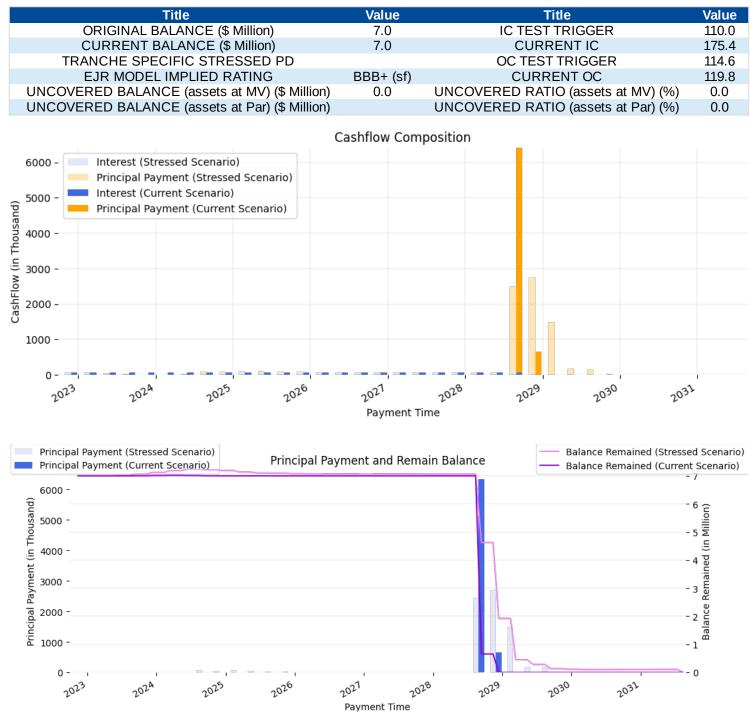
Tranche C1R



The charts reflects the remaining balance and cashflow forcasting under a) current default and recovery scenario and b) A+ (sf) stress level default and recovery scenario, assuming 50% loss will happen evenly in the first 2 years. The current principal balance of the tranche is \$14.0M. Under current default and recovery scenario, the payment window for this tranche ranges from Dec 13, 2022 to Mar 13, 2030. By the end of the payment period (Mar 13, 2030), the principal balance should be paid in full. Total interest payments of the tranche will approximately \$0.0M. Under A+ (sf) default and recovery scenario, the payment window for this tranche ranges from Dec 13, 2022 to Mar 13, 2030), the principal balance should be paid in full. Total interest payments of the tranche will approximately \$0.0M. Under A+ (sf) default and recovery scenario, the payment window for this tranche ranges from Dec 13, 2022 to Mar 13, 2030. By the end of the payment period (Mar 13, 2030), the principal balance should be paid in full. Total interest payments of the tranche will approximately \$0.0M.



Tranche CFR



The charts reflects the remaining balance and cashflow forcasting under a) current default and recovery scenario and b) BBB+ (sf) stress level default and recovery scenario, assuming 50% loss will happen evenly in the first 2 years. The current principal balance of the tranche is \$7.0M. Under current default and recovery scenario, the payment window for this tranche ranges from Dec 13, 2022 to Mar 13, 2030. By the end of the payment period (Mar 13, 2030), the principal balance should be paid in full. Total interest payments of the tranche will approximately \$0.0M. Under BBB+ (sf) default and recovery scenario, the payment window for this tranche ranges from Dec 13, 2022 to Mar 13, 2030), the principal balance should be paid in full. Total interest payments of the tranche ranges from Dec 13, 2022 to Mar 13, 2030. By the end of the payment period (Mar 13, 2030), the principal balance should be paid in full. Total interest payments of the tranche ranges from Dec 13, 2022 to Mar 13, 2030. By the end of the payment period (Mar 13, 2030), the principal balance should be paid in full. Total interest payments of the tranche ranges from Dec 13, 2022 to Mar 13, 2030. By the end of the payment period (Mar 13, 2030), the principal balance should be paid in full. Total interest payments of the tranche will approximately \$0.0M.

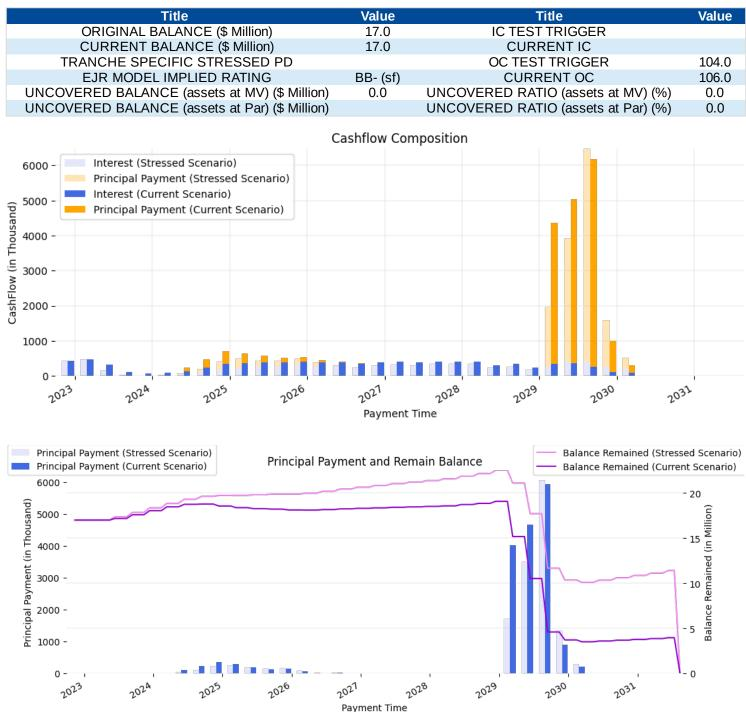
Tranche D



The charts reflects the remaining balance and cashflow forcasting under a) current default and recovery scenario and b) BB+ (sf) stress level default and recovery scenario, assuming 50% loss will happen evenly in the first 2 years. The current principal balance of the tranche is \$20.0M. Under current default and recovery scenario, the payment window for this tranche ranges from Dec 13, 2022 to Mar 13, 2030. By the end of the payment period (Mar 13, 2030), the principal balance should be paid in full. Total interest payments of the tranche will approximately \$0.0M. Under BB+ (sf) default and recovery scenario, the payment window for this tranche ranges from Dec 13, 2022 to Mar 13, 2030), the principal balance should be paid in full. Total interest payments of the tranche ranges from Dec 13, 2022 to Mar 13, 2030. By the end of the payment period (Mar 13, 2030), the principal balance should be paid in full. Total interest payments of the tranche ranges from Dec 13, 2022 to Mar 13, 2030), the principal balance should be paid in full. Total interest payments of the tranche ranges from Dec 13, 2022 to Mar 13, 2030. By the end of the payment period (Mar 13, 2030), the principal balance should be paid in full. Total interest payments of the tranche will approximately \$0.0M.



Tranche E



The charts reflects the remaining balance and cashflow forcasting under a) current default and recovery scenario and b) BB- (sf) stress level default and recovery scenario, assuming 50% loss will happen evenly in the first 2 years. The current principal balance of the tranche is \$17.0M. Under current default and recovery scenario, the payment window for this tranche ranges from Dec 13, 2022 to Mar 13, 2030. By the end of the payment period (Mar 13, 2030), the principal balance should be paid in full. Total interest payments of the tranche will approximately \$0.0M. Under BB- (sf) default and recovery scenario, the payment window for this tranche ranges from Dec 13, 2022 to Mar 13, 2030), the principal balance should be paid in full. Total interest payments of the tranche will approximately \$0.0M. Inder 13, 2030. By the end of the payment period (Mar 13, 2030), the principal balance should be paid in full. Total interest payments of the tranche ranges from Dec 13, 2022 to Mar 13, 2030), the principal balance should be paid in full. Total interest payments of the tranche ranges from Dec 13, 2022 to Mar 13, 2030. By the end of the payment period (Mar 13, 2030), the principal balance should be paid in full. Total interest payments of the tranche will approximately \$0.0M.



EJR's Key Rating Features & Differences Compare With Other NRSROs

Below is a summary of EJR's approach (see our Methodology for a more complete description):

1. Our rating is derived from estimated losses.

2. The probabilities of default utilized are generally more conservative than industry standards.

3. Generally, our ratings are more heavily model driven and take into account fewer subjective / qualitative assumptions.

4. Generally, EJR updates the cashflow and ratings monthly based on the availability of the trustee reports.

5. EJR's analysis is conducted using information and cash flow engines supplied by a recognized industry service provider.

Difference Between Implied Rating and Assigned Rating

There is no difference between model implied rating and final assigned rating.



SEC Rule 17g-7(a) Disclosure

Below are the disclosures as required by Paragraph (a) of Rule 17g-7.

1. The symbol in the rating scale used to denote the credit rating categories and notches within categories and the identity of the obligor, security, or money market instrument as required by Paragraph (a)(1)(ii)(A) of Rule 17g-7:

There are three notches in each of EJR's rating category (e.g., A-(sf), A(sf) and A+(sf) for category A(sf)) except for AAA(sf), CC(sf), C(sf) and D(sf).

2. The version of the procedure or methodology used to determine the credit rating as required by Paragraph (a)(1)(ii) (B) of Rule 17g-7:

We are using the EJR CLO Methodology (Non-NRSRO) version 1 published by Apr 22, 2020, the General Methodology for Rating Asset Backed and Structured Finance Obligations version 2 published by Apr 26, 2021.

3. The main assumptions and principles used in constructing the procedures and methodologies used to determine the credit rating as required by Paragraph (a)(1)(ii)(C) of Rule 17g-7:

The credit rating assigned reflects EJR's judgement regarding the future credit quality of the issue. The major assumptions used to construct the methodologies include: 1) Past data reflects the performance and credit worthiness of the pooled assets and is useful for analysis. 2) Financial and credit information that EJR gets from the issuer or the third party is reliable and accurate. 3) The economy and regulation policies will remain stable in the foreseeable future. Specific quantitative assumptions used in this credit analysis applied to the collateral assets, which include Default Rate and Recovery Rate. According to the methodology, EJR converts the collateral assets into numbers of identical independent assets with the same default rate and recovery rate. The number of these converted assets is the Diversity Score.

4. The potential limitations of the credit rating as required by Paragraph (a)(1)(ii)(D) of Rule 17g-7:

EJR's rating pertains solely to EJR's view of current and prospective credit quality. EJR's rating does not address pricing, liquidity or other risks associated with holding investments in the issuer. EJR ratings 1) Are not intended to address the value, price, price stability, liquidity, suitability, or merit of an investment. 2) Do not address investment merit, whether a particular rated security is suitable for a particular investor or suitable for an investor's risk tolerance. 3) Do not address whether the expected return of a particular investment is adequate for the inherent risk. 4) Do not address whether the market value of the security will remain stable over time. 5) Are not exact measures of the probability of default but are instead expressions of the relative credit risk of issuers and debt instruments. 6) Are not recommendations to buy, sell or hold any security.

5. Information on the uncertainty of the credit rating as required by Paragraph (a)(1)(ii)(E) of Rule 17g-7:

EJR's rating is dependent on numerous factors including the reliability, accuracy, and quality of the data used in determining the credit rating. The data is sourced from issuers' publicly disclosed reports, or from third-party data vendors. For solicited rating reports, EJR may also use the information provided by the client. In some cases, the information is limited because of issues such as the lack of reported data. Such shortcomings are not always readily apparent. EJR aims to identify such shortcomings and make adjustments using its best judgement.

6. Whether and to what extent third-party due diligence services have been used in taking the rating action as required by Paragraph (a)(1)(ii)(F) of Rule 17g-7:

EJR does not utilize third-party due diligence services.

7. How servicer or remittance reports were used, and with what frequency, to conduct surveillance of the credit rating as required by Paragraph (a)(1)(ii)(G) of Rule 17g-7:

EJR did not conduct surveillance of this rating.

8. Adescription of the data that were relied upon for the purpose of determining the credit rating as required by Paragraph (a)(1)(ii)(H) of Rule 17g-7:

EJR uses a third-party data vendor obtain essential data for ratings on this ABS product.

9. Astatement containing an overall assessment of the quality of information available and considered in the credit rating as required by Paragraph (a)(1)(ii)(I) of Rule 17g-7:

The information used in this analysis is generally of high quality.

10. Information relating to conflicts of interest as required by Paragraph (a)(1)(ii)(J) of Rule 17g-7:

This rating is unsolicited.

11. An explanation or measure of the potential volatility of the credit rating as required by Paragraph (a)(1)(ii)(K) of Rule 17g-7:

EJR's rating aims to assess the possible loss of investing in the obligations. Factors which affect such projection, and in turn EJR's rating, include changes in the credit worthiness of the collateral assets, changes in the correlation between them, and overall economic changes.

12. Information on the content of the credit rating as required by Paragraph (a)(1)(ii)(L) of Rule 17g-7:

1) Historical performance can be found on https://portal.egan-jones.com/client/fast/clo.aspx 2) As discussed in EJR's CLO Methodology, EJR attempts to calculate the weighted average default probability of the portfolio by using EJR's Weighted Average Rating Score (WARS) approach. EJR's ratings of CLO tranches are based on the estimated losses (EL) generated by applying default scenarios based on likelihood of occurrence. However, EJR's credit ratings are not based on absolute measures of probability of default and expected loss. EJR's credit ratings are opinions about the relative creditworthiness of an entity or an instrument.

13. Information on the sensitivity of the credit rating to assumptions as required by Paragraph (a) (1)(ii)(M) of Rule 17g-7:

See the section in this report entitled "Stress Analysis".

14. If the credit rating is assigned to an asset-backed security, a description of: (i) the representations, warranties, and enforcement mechanisms available to investors; and (ii) how they differ from the representations, warranties, and enforcement mechanisms in issuances of similar securities, as required by Paragraph (a)(1)(ii)(N) of Rule 17g-7: :

Such information in this analysis is non-public. Hence EJR has determined that this disclosure doesn't apply to this report.

Disclaimer

THIS RATING IS ISSUED IN RESPECT OF AN "ASSET-BACKED SECURITY". EGAN-JONES RATINGS COMPANY IS NOT REGISTERED AS A NATIONALLY RECOGNIZED STATISTICAL RATING ORGANIZATION IN RESPECT OF "ASSET-BACKED SECURITIES" AND THE RATING IS NOT BEING ISSUED OR MAINTAINED BY EGAN-JONES IN ITS CAPACITY AS AN NRSRO. EGAN-JONES MAKES NO REPRESENTATION OR WARRANTY THAT ANY SUCH NON-NRSRO RATING MEETS ANY CONDITIONS OR REQUIREMENTS FOR USE OF A RATING.





ATTESTATION FORM

In compliance with the US Securities and Exchange Commission (SEC) Rule 17g-7(a), the Egan-Jones analyst who published the report is responsible for the rating action and to the best knowledge of the person:

1) No part of the credit rating was influenced by any other business activities,

2) The credit rating was based solely upon the merits of the obligor, security, or money market instrument being rated, and

3) The credit rating was an independent evaluation of the credit risk of the obligor, security, or money market instrument.

Analyst Signature:

THE QUANT TEAM Date Prepared 11/25/22

Reviewer Signature:

THE QUANT TEAM Date Prepared 11/25/22